Overview

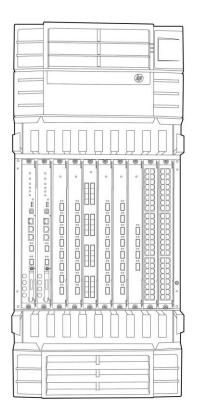
HP 12500 Switch Series

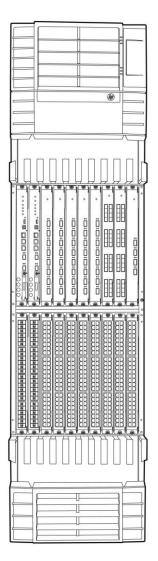
Product overview

The HP 12500 Switch Series is a family of powerful, next-generation routing switches with outstanding capacity and scale for the network core or data center.

Designed for high performance with nonblocking and distributed Clos architecture, these switches deliver up to 24.3 Tbps switching capacity and 10.8 Bpps throughput with up to 400 Gbps per line card slot.

The 12500 switches also have energy-efficiency features that drive down operational expenses and are ideal for organizations contemplating large-scale data center consolidations, business continuity and disaster recovery sites, metropolitan area network deployments, and other applications requiring a robust, reliable and highly available switching platform.





HP 12508 Switch

HP 12518 Switch

Key features

• Optimized for cata centers with extensive virtualization and convergence featured

Overview

- Broad interface options from 1G to 100G scaling up to 24.3 Tbps switching capacity
- SDN ready with Open Flow 1.3 support
- Large Layer 2 and Layer 3 tables to support large scale deployments
- Fully redundant architecture with hot swappable components

Features and benefits

Data center optimized

- NEW Scalable Layer 2 fabrics
 build flexible, resilient, and scalable Layer 2 fabrics with SPB and HP IRF
- Multitenant Device Context (MDC)
 is an innovative data center virtualization solution that enables multi-tenancy, giving customers the ability to virtualize a
 physical switch into multiple logical devices, with each logical switch having its own tenants
- HP Ethernet Virtual Interconnect (EVI)
 is an HP Virtual Application Network innovation that provides a Layer 2 extension across the data center to simplify the
 interconnectivity of geographically disperse data centers
- NEW Data Center Bridging (DCB) protocols
 provide support for IEEE 802.1Qaz Data Center Bridging Exchange (DCBX), Enhanced Transmission Selection (ETS), and
 IEEE 802.1Qbb Priority Flow Control (PFC) for converged fabrics
- NEW Fibre Channel over Ethernet (FCoE) features deliver support for FCoE, including expansion, fabric, trunk VF and N ports, and aggregation of E-port and N-port virtualization
- Accelerated perfomance with jumbo frames
 for intra-data-center communication, or for data center to data center traffic (disaster recovery), reducing the amount of
 time required for data backup and recovery
- Network load balancing (NLB) multicast ARP Microsoft[®] NLB co-works with multicast ARP to provide servers with load balancing and fault switchover, which lowers costs and investment

Software-defined networking

 NEW Supports OpenFlow 1.3 specifications to enable SDN by allowing separation of the data (packet forwarding) and control (routing decision) paths

Performance

- NEW High performance design with nonblocking and distributed Clos architecture delivers up to 24.3 Tbps switching capacity and 10.8 Bpps throughput with up to 400 Gbps per line card slot
- NEW High-density 1GbE,10GbE and 40GbE interface connectivity offers up to 18 interface module slots to scale up to 864 1GbE and 1/10GbE and 288 40GbE ports
- Hardware-based wirespeed access control lists (ACLs) help provide high levels of security and ease of administration without impacting network performance with a featurerich TCAM-based ACL implementation
- High-performance processor system the supervisor module uses three different processors to isolate key tasks: control plane (STP, OSPF, BGP, MPLS, etc.), fast recovery protocols (RRPP, BFD, etc.), and chassis management (temperature, power, etc.)

Product architecture

• Distributed architecture with separation of data and control planes delivers enhanced fault tolerance and facilitates continuous operation and zero service disruption during planned or unplanned control-plane events



Overview

Advanced Comware modular operating system

brings modularity, enhanced serviceability, stability and independent process monitoring through modern Comware v7 Operating System

• In-Service Software Upgrade (ISSU) provides an upgrade of the entire chassis, or an individual task or process, with zero packet loss

Resiliency and high availability

• Intelligent Resilient Framework (IRF)

creates virtual resilient switching fabrics, where two or more switches perform as a single L2 switch and L3 router; switches do not have to be co-located and can be part of a disaster-recovery system; servers or switches can be attached using standard LACP for automatic load balancing and high availability; can eliminate the need for complex protocols like Spanning Tree Protocol, Equal-Cost Multipath (ECMP), or VRRP, thereby simplifying network operation

- Ultrafast protocol convergence enables link connectivity monitoring and reduces network convergence time for RIP, OSPF, BGP, IS-IS, VRRP, MPLS, and IRF
- **Device Link Detection Protocol (DLDP)** monitors link connectivity and shuts down ports at both ends if unidirectional traffic is detected, preventing loops in STPbased networks
- Complete set of routing protocols (Layer 3 IPv4 and IPv6) support virtually all existing routing protocols (RIP, OSPF, IS-IS, and BGP) for both Layer 3 IPv4 and Layer 3 IPv6; complete support of PIM-DM, PIM-SM, PIM-SSM, and MSDP
- **Hot patching** the 12500 switch series supports hot patching, allowing in-service patching for some isolated software problems
- Non Stop Forwarding/Graceful Restart (NSF/GR)
 using standardized-based IETF protocols, the 12500 switch series provides nonstop forwarding (switching/routing) for
 Layer 3 routing protocols (control plane OSPF, BGP, and MPLS), providing hitless failover
- **Fully redundant and hot swappable components** providing full hardware redundancy for each component including power supplies, fan trays, supervisor modules and fabric modules to enable the highest level of availability
- Rapid Ring Protection Protocol (RRPP) provides fast recovery for ring Ethernet-based topology

Quality of Service (QoS)

• Virtual Output Queue (VOQ)

prevents head-of-line (HOL) blocking per port at peak time and distributes it over a period of time, increasing switch performance

- IEEE 802.1p prioritization
 delivers data to devices based o
 - delivers data to devices based on the priority and type of traffic
- Layer 4 prioritization

enables prioritization based on TCP/UDP port numbers

- **Broadcast control** allows limitation of broadcast traffic rate to cut down on unwanted network broadcast traffic
- Advanced classifier-based QoS

classifies traffic using multiple match criteria based on Layer 2, 3, and 4 information; applies QoS policies such as setting priority level and rate limit to selected traffic on a per-port or per-VLAN basis

- Bandwidth shaping
 - Port-based rate limiting

provides per-port ingress-/egress-enforced maximum bandwidth

• **Classifier-based rate limiting** uses access control lists (ACLs) to enforce maximum bandwidth for ingress/egress traffic on each port

Overview

Compartmentalization

- Department protection
 using network virtualization standards (QinQ, VRF, and MPLS), the 12500 switch series allows organizations to isolate
 different business units with different resources (VRFs); using standard-based mechanisms, the network is completely
 virtualized, reducing cost and operations
- IEEE 802.1ah Provider Backbone Bridge (MAC in MAC)
 Provider Backbone Bridge (PBB) is a Layer 2 VPN technology that allows a complete separation of customer and provider domains by sealing the user MAC in the service provider MAC, which enhances the scalability of an Ethernet network

Layer 2 switching

- Multiple VLAN Registration Protocol (MVRP) helps to maintain VLAN configuration dynamically based on current network configurations
- GARP VLAN Registration Protocol
 allows automatic learning and dynamic assignment of VLANs
- IP multicast snooping and data-driven IGMP automatically prevents flooding of IP multicast traffic
- IEEE 802.1ad QinQ increases the scalability of an Ethernet network by providing a hierarchical structure; connects multiple LANs on a highspeed campus or metro network
- Bridge Protocol Data Unit (BPDU) tunneling transmits Spanning Tree Protocol BPDUs transparently, allowing correct tree calculations across service providers, WANs, or MANs
- VLAN support and tagging supports IEEE 802.10 (4K VLAN IDs)
- Spanning Tree the 12500 switch series supports the entire set of STP protocols (STP, RSTP, and MSTP), facilitating a complete integration with standard networks

Layer 3 routing

- Layer 3 IPv4 routing provides routing of IPv4 at media speed; supports static routes, RIP and RIPv2, OSPF, IS-IS, and BGP
- RIP and RIPng support
 provides complete support of RIP for both IPv4 and IPv6
- OSPF and OSPFv3 support provides complete support of OSPF for both IPv4 and IPv6
- IS-IS and IS-ISv6 support provides complete support of IS-IS for both IPv4 and IPv6
- Equal-Cost Multipath (ECMP) enables multiple equal-cost links in a routing environment to increase link redundancy and scale bandwidth
- Layer 3 IPv6 routing
 provides routing of IPv6 at modia speeds supports static rou
- provides routing of IPv6 at media speed; supports static routes, RIPng, OSPFv3, IS-ISv6, and BGP4+
- IPv6 tunneling allows a smooth transition from IPv4 to IPv6 by encapsulating IPv6 traffic over an existing IPv4 infrastructure
- Complete multicast protocol stack
 PIM-DM, PIM-SM, PIM-SSM, MSDP, and extensions to BGP provide one of the most complete multicast protocol stacks
- Policy routing allows custom filters for increased performance and security; supports ACLs, IP prefix, AS paths, community lists, and aggregate policies
- MPLS support provides extended support of MPLS, including MPLS VPNs and MPLS Traffic Engineering (MPLS TE)
 VPLS support
- VPLS SI

Overview

provides extended support of VPLS for data center to data center communication at Layer 2; provides support of hierarchical VPLS for scalability

Management

sFlow

provides scalable, ASIC-based network monitoring and accounting; this allows network operators to gather a variety of sophisticated network statistics and information for capacity planning and real-time network monitoring purposes

 IEEE 802.1ab LLDP discovery advertises and receives management information from a

advertises and receives management information from adjacent devices on a network, facilitating easy mapping by network management applications

- USB support
 - File copy
 - allows users to copy switch files to and from a USB flash drive
- Multiple configuration files

can be stored to the flash image

• Command-line interface (CLI)

provides a secure, easy-to-use CLI for configuring the module via SSH or a switch console; provides direct real-time session visibility

• Logging

•

provides local and remote logging of events via SNMP (v2c and v3) and syslog; provides log throttling and log filtering to reduce the number of log events generated

Management interface control

enables or disables each of the following interfaces depending on security preferences: console port, Telnet port, and SSH port

• Out-of-band interface

isolates management traffic from user data plane traffic for complete isolation and total reachability, no matter what happens in the data plane

Network management

Intelligent Management Console (IMC) centrally configures, updates, monitors, and troubleshoots

- Network management
 SNMD v2c/v2 MIP II with
- SNMP v2c/v3 MIB-II with traps
- RADIUS accounting

logs all session details that can be used to generate usage reports or interface to a billing system

RMON

provides advanced monitoring and reporting capabilities for statistics, history, alarms, and events

• Remote Intelligent Mirroring

mirrors ingress ACL-selected traffic from a switch port or VLAN to a local or remote switch port anywhere on the network

Connectivity

- IPv6 native support:
 - o IPv6 host
 - enables switches to be managed and deployed at the IPv6 network's edge
 - **Dual stack (IPv4 and IPv6)** transitions from IPv4 to IPv6, supporting connectivity for both protocols
 - **Multicast Listener Discovery (MLD) snooping** forwards IPv6 multicast traffic to the appropriate interface
 - IPv6 ACL/QoS
 - supports ACL and QoS for IPv6 network traffic, preventing traffic flooding
 - IPv6 routing supports IPv6 static routes and IPv6 versions of RIP and OSPF routing protocols

Overview

Security

- Control Plane Policing (CoPP)
 provides protection against DoS attacks at infrastructure routers and switches and ease of configuration for control plane
 policies
- IEEE 802.1X and RADIUS network logins
 control port-based access for authentication and accountability
- Secure FTP

allows secure file transfer to and from the switch; protects against unwanted file downloads or unauthorized copying of a switch configuration file

- Switch management logon security can require either RADIUS or TACACS+ authentication for secure switch CLI logon
- DHCP protection blocks DHCP packets from unauthorized DHCP servers, preventing denial-of-service attacks
- **Dynamic ARP protection** blocks ARP broadcasts from unauthorized hosts, preventing eavesdropping or theft of network data
- Secure Shell (SSHv2) encrypts all transmitted data for secure, remote CLI access over IP networks
- Secure management access securely encrypts all access methods (CLI, GUI, or MIB) through SSHv2 and SNMPv3
- Access control lists (ACLs)
 provide IPv4 and IPv6 filtering based on source/destination IP address/subnet and source/destination TCP/UDP port number
- Media access control (MAC) authentication provides simple authentication based on a user's MAC address; supports local or RADIUS-based authentication

Convergence

- Layer 2, 3, and 4 QoS mechanisms support DiffServ priority tagging based on IP address, IP Type of Service (ToS), Layer 3 protocol, TCP/UDP port number, and source port
- IP multicast snooping and data-driven IGMP automatically prevent flooding of IP multicast traffic
- LLDP-MED is a standard extension that automatically configures network devices, including LLDP-capable IP phones
- Internet Group Management Protocol (IGMP) is used by IP hosts to establish and maintain multicast groups; supports IGMPv1, v2, and v3; utilizes Any-Source Multicast (ASM) or Source-Specific Multicast (SSM) to manage IPv4 multicast networks
- **Protocol Independent Multicast (PIM)** is used for IPv4 and IPv6 multicast applications; supports PIM Dense Mode (PIM-DM), Sparse Mode (PIM-SM), and Source-Specific Mode (PIM-SSM)
- Multicast Source Discovery Protocol (MSDP)
- is used for inter-domain multicast applications, allowing multiple PIM-SM domains to interoperate
- Multicast VLAN
 allows multiple VLANs to receive the same IPv4 or IPv6 multicast traffic, lessening network bandwidth demand by
 reducing or eliminating multiple streams to each VLAN

Monitor and diagnostics

• Port mirroring

enables traffic on a port to be simultaneously sent to a network analyzer for monitoring

• **Connectivity fault detection (IEEE 802.1ag)** connectivity fault detection (CFD) provides a Layer 2 link Operations, Administration, and Maintenance (OAM) mechanism



Overview

used for link connectivity detection and fault locating

Integration

12500 VPN 20 Gb/s Firewall Module
provides enhanced stateful packet inspection and filtering; supports flexible security zones and virtual firewall
containment; delivers advanced VPN services with 3DES and AES encryption at high performance and low latency; offers
Web content filtering and application prioritization and optimization

Investment protection

- **Modular switch fabric** provides investment protection by enabling future performance upgrades and increased port density
- Environmentally friendly RoHS support and low power consumption based on the latest technology provide outstanding power efficiency

Warranty and support

• 1-year warranty

with advance replacement and 10-calendar-day delivery (available in most countries)

• Electronic and telephone support

limited electronic and business-hours telephone support is available from HP for the entire warranty period; to reach our support centers, refer to www.hp.com/networking/contact-support; for details on the duration of support provided with your product purchase, refer to www.hp.com/networking/warrantysummary

• Software releases

to find software for your product, refer to www.hp.com/networking/support; for details on the software releases available with your product purchase, refer to www.hp.com/networking/warrantysummary



HP 12500 Switch Series

Configuration

Build To Order:

BTO is a standalone unit with no integration. BTO products ship standalone are not part of a CTO or Rack-Shippable solution.

HP 12504 AC Switch Chassis JC654A 2 - MPUx (Management Ports) • 4 - I/O module slots • 4 - Fabric module slots • Must select min 1 Management Module Must select min 3 Power Supply • Must select min 1 PEM • • Must select Min 1 Fans Must select Min 4 Fabric Modules • 10U - Height Rack • HP 12504 DC Switch Chassis JC655A 2 - MPUx (Management Ports) • 4-I/O module slots • 4 - Fabric module slots • Must select min 1 Management Module • Must select min 3 Power Supply • 1 PEM included • Must select Min 1 Fans • Must select Min 4 Fabric Modules • 10U - Height Rack • HP 12508 AC Switch Chassis JF431C 2 - MPUx (Management Ports) • 8- I/O module slots • 9 - Fabric module slots • Must select min 1 Management Module • Must select min 3 Power Supply • Must select min 1 PEM • Must select Min 2 Fans • Must select Min 8 Fabric Modules • 22U - Height Rack HP FlexFabric 12508E AC Switch Chassis JG782A 2 - MPUx (Management Ports) • Note:1 8- I/O module slots • 9 - Fabric module slots • Must select min 1 Management Module •

- Must select min 3 Power Supply •
- **PEM** included •
- Must select Min 2 Fans •
- Must select Min 8 Fabric Modules
- 22U Height Rack •

See Configuration

Configuration

PDU Cable NA/MEX/TW/JP C19 PDU Jumper Cord (NA/MEX/TW/JP) 	JG782A#B2B
 PDU Cable ROW C19 PDU Jumper Cord (ROW) 	JG782A#B2C
 High Volt Power Entry Module to Wall Power Cord NEMA L6-20P Cord (NA/MEX/JP/TW) 	JG782A#B2E
HP 12508 DC Switch Chassis 2 - MPUx (Management Ports) 8 - I/O module slots 9 - Fabric module slots Must select min 1 Management Module Must select min 3 Power Supply 1 PEM included Must select Min 2 Fans Must select Min 8 Fabric Modules 22U - Height Rack	JC652A
HP FlexFabric 12508E DC Switch Chassis 2 - MPUx (Management Ports) 8 - I/O module slots 9 - Fabric module slots Must select min 1 Management Module Must select min 3 Power Supply PEM included Must select Min 2 Fans Must select Min 8 Fabric Modules 22U - Height Rack	JG783A
HP 12518 AC Switch Chassis 2 - MPUx (Management Ports) 18 - I/O module slots 9 - Fabric module slots Must select min 1 Management Module Must select min 6 Power Supply Must select min 2 PEM Must select min 2 Fans Must select Min 8 Fabric Modules 38U - Height Rack	JF430C

HP FlexFabric 12518E AC Switch Chassis

JG784A

Configuration

 2 - MPUx (Management Ports) 18 - I/O module slots 9 - Fabric module slots Must select min 1 Management Module Must select min 6 Power Supply PEM included Must select min 2 Fans Must select Min 8 Fabric Modules 38U - Height Rack 	See Configuration Note:1
PDU Cable NA/MEX/TW/JP	JG784A#B2B
C19 PDU Jumper Cord (NA/MEX/TW/JP)	
PDU Cable ROW	JG784A#B2C
C19 PDU Jumper Cord (ROW)	
 High Volt Power Entry Module to Wall Power Cord NEMA L6-20P Cord (NA/MEX/JP/TW) 	JG784A#B2E
HP 12518 DC Switch Chassis 2 - MPUx (Management Ports) 18 - I/O module slots 9 - Fabric module slots Must select min 1 Management Module Must select min 6 Power Supply 2 PEM included Must select min 2 Fans Must select Min 8 Fabric Modules 38U - Height Rack	JC653A
HP FlexFabric 12518E DC Switch Chassis 2 - MPUx (Management Ports) 18 - I/O module slots 9 - Fabric module slots Must select min 1 Management Module Must select min 6 Power Supply PEM included Must select min 2 Fans Must select Min 8 Fabric Modules 38U - Height Rack	JG785A

Configuration Rules:

Note 1 Localization required on orders without #B2B, #B2C or #B2E options.



Configuration

Box Level Integration CTO Models

CTO Solution Sku

HP 125xx CTO Switch Solution

• SSP trigger sku

CTO Switch Chassis

HP 12504 AC Switch Chassis

- 2 MPUx (Management Ports)
- 4 I/O module slots
- 4 Fabric module slots
- Must select min 1 Management Module
- Must select min 3 Power Supply
- Must select min 1 PEM
- Must select Min 1 Fans
- Must select Min 4 Fabric Modules
- 10U Height Rack

HP 12504 DC Switch Chassis

- 2 MPUx (Management Ports)
- 4- I/O module slots
- 4 Fabric module slots
- Must select min 1 Management Module
- Must select min 3 Power Supply
- 1 PEM included
- Must select Min 1 Fans
- Must select Min 4 Fabric Modules
- 10U Height Rack

Configuration Rules:

- Note 1If this Switch is selected at least one of these Power Supply is required: (Use #0D1 if switch is CTO)JF429A HP 12500 2000W AC Power Supply
- Note 2 If the Switch Chassis is to be Box Level Factory Integrated (CTO)), Then the #0D1 is required on the Switch Chassis and integrated to the JG477A HP 125xx CTO Switch Solution (Min 1/Max 1 Switch per SSP)
- Note 3 If this Switch is selected at least one of these Power Supplies is required: (Use #0D1 if switch is CTO) JC651A - HP 12500 1800W DC Power Supply

Rack Level Integration CTO Models

HP 12504 AC Switch Chassis	JC654A
• 2 - MPUx (Management Ports)	See Configuration

JC654A See Configuration Note:1, 2

JC655A See Configuration Note:2, 3



JG477A

Configuration

- 4 I/O module slots
- 4 Fabric module slots
- Must select min 1 Management Module
- Must select min 3 Power Supply
- Must select min 1 PEM
- Must select Min 1 Fans
- Must select Min 4 Fabric Modules
- 10U Height Rack

HP 12504 DC Switch Chassis

- 2 MPUx (Management Ports)
- 4 I/O module slots
- 4 Fabric module slots
- Must select min 1 Management Module
- Must select min 3 Power Supply
- 1 PEM included
- Must select Min 1 Fans
- Must select Min 4 Fabric Modules
- 10U Height Rack

HP 12508 AC Switch Chassis

- 2 MPUx (Management Ports)
- 8- I/O module slots
- 9 Fabric module slots
- Must select min 1 Management Module
- Must select min 3 Power Supply
- Must select min 1 PEM
- Must select Min 2 Fans
- Must select Min 8 Fabric Modules
- 22U Height Rack

HP FF 12508E AC Switch Chassis

- 2 MPUx (Management Ports)
- 8- I/O module slots
- 9 Fabric module slots
- Must select min 1 Management Module
- Must select min 3 Power Supply
- PEM included
- Must select Min 2 Fans
- Must select Min 8 Fabric Modules
- 22U Height Rack

PDU Cable NA/MEX/TW/JP

• C19 PDU Jumper Cord (NA/MEX/TW/JP)



JC655A See Configuration Note: 3, 4

JF431C See Configuration Note:1, 2, 3

JG782A See Configuration Note:1, 3, 5

JG782A#B2B

JG782A#B2C



Note:1, 2, 3

Configuration

• C19 PDU Jumper Cord (ROW)

HP 12508 DC Switch Chassis 2 - MPUx (Management Ports) 8 - I/O module slots 9 - Fabric module slots Must select min 1 Management Module Must select min 3 Power Supply 1 PEM included Must select Min 2 Fans Must select Min 8 Fabric Modules 22U - Height Rack	JC652A See Configuration Note: 3, 4
HP FF 12508E DC Switch Chassis 2 - MPUx (Management Ports) 8 - I/O module slots 9 - Fabric module slots Must select min 1 Management Module Must select min 3 Power Supply PEM included Must select Min 2 Fans Must select Min 8 Fabric Modules 22U - Height Rack	JG783A See Configuration Note: 3, 4

HP 12518 AC Switch Chassis

- 2 MPUx (Management Ports)
- 18 I/O module slots
- 9 Fabric module slots
- Must select min 1 Management Module
- Must select min 6 Power Supply
- Must select min 2 PEM
- Must select min 2 Fans
- Must select Min 8 Fabric Modules
- 38U Height Rack

HP FF 12518E AC Switch Chassis

- 2 MPUx (Management Ports)
- 18 I/O module slots
- 9 Fabric module slots
- Must select min 1 Management Module
- Must select min 6 Power Supply
- PEM included
- Must select min 2 Fans
- Must select Min 8 Fabric Modules
- 38U Height Rack

HP 12500 Switch Series

JG784A See Configuration Note:1, 3, 5



JF430C See Configuration

Note:1, 2, 3

Configuration

PDU Cable NA/MEX/TW/JP

• C19 PDU Jumper Cord (NA/MEX/TW/JP)

C19 PDU Jumper Cord (ROW)

HP 12518 AC Switch Chassis

- 2 MPUx (Management Ports) •
- 18 - I/O module slots
- 9 Fabric module slots •
- Must select min 1 Management Module •
- Must select min 6 Power Supply •
- 2 PEM included •
- Must select min 2 Fans
- Must select Min 8 Fabric Modules •
- 38U Height Rack •

HP FF 12518E DC Switch Chassis

- 2 MPUx (Management Ports) •
- 18 I/O module slots •
- 9 - Fabric module slots
- Must select min 1 Management Module •
- Must select min 6 Power Supply •
- **PEM** included •
- Must select min 2 Fans •
- Must select Min 8 Fabric Modules •
- 38U Height Rack •

Configuration Rules:

Note 1	If this Switch is selected at least one of these Power Supply is required: (Use #0D1 if switch is CTO) JF429A - HP 12500 2000W AC Power Supply
Note 2	When Switches/Routers are Factory Racked, Then #B2B, or #B2C should be the Defaulted Power Cable option on the Power Electrical Module. (See Drop down remark in the "Internal Power Supplies" section.)
Note 3	If HP CTO Switch Chassis is selected to be Rack Level Integration, Then the CTO Switch Chassis needs to integrate (with #0D1) to the BW966A or BW968A HP Universal Rack Only. (Default to the BW966A.)
Note 4	If this Switch is selected at least one of these Power Supplies is required: (Use #0D1 if switch is CTO) JC651A - HP 12500 1800W DC Power Supply
Note 5	Localization required on orders without #B2B or #B2C options

lization required on orders without

Internal Power Supplies

HP 12500 Switch Series

JG784A#B2B

JG784A#B2C

JC653A See Configuration Note: 3, 4

JG785A See Configuration Note: 3, 4

Configuration

12508 and 12504 - System (std 0 // max 6) User Selection (min 3 // max 6)

12508E - System (std 0 // max 8) User Selection (min 3 // max 8)

12518 - System (std 0 // max 12) User Selection (min 6 // max 12)

12518E - System (std 0 // max 16) User Selection (min 6 // max 16)

HP 12500 2000W AC Power Supply

JF429A See Configuration Note:1

HP 12500 1800W DC Power Supply

JC651A See Configuration Note:2

Configuration Rules:

Note 1	Supported on Switches JC654	A, JF431C, JF430C, JG782A and JG784A only.
--------	-----------------------------	--

Note 2 Supported on Switches JC655A, JC652A, JC653A, JG783A and JG785A only.

Remarks: 12504 and 12508 only - Default 6 power supplies and allow the user to change down to 3.

12508E only - Default 6 power supplies and allow the user to change down to 3.

12518 only - Default 12 power supplies and allow the user to change down to 6.

12518E only - Default 12 power supplies and allow the user to change down to 6.

The power module support load balancing and N+1/N+M redundancy. Deploying N+1 power redundancy The total number of power modules (JF431C, JF430C) = Ceiling (total power load of the chassis/2000) + 1 For example, if the total load of the chassis is 3000 W, the number of power modules must be 2 + 1 = 3. Deploying 1:1 power redundancy JF431C-Requires 6 power modules.

JF430C-Total number of power modules = [Ceiling (total power load of the chassis/2000)] x 2 For example, if the total power load of the chassis is 7000 W, the total number of power modules must be (4 + 1) x 2 = 10.

Localization is not required on these internal AC power supplies. Localization is covered on the chassis for the 125x8E AC models (JG782A, JG784A), or on the PEMs listed below for the AC 125xx models (JC654A, JF431C, JF430C).

Localization

HP 12500 AC Power Entry Module - Chile - English localization

 Power Cord: Quantity :6, CEI 23-50, C19 STRAIGHT, 250 V, 10 A, 2.5 meters, 8.21 feet, Store Part# :8121-0923

HP 12500 AC Power Entry Module - U.S. - English localization

JF426A#ABA

JF426A#A1X



Configuration

 Power Cord: Quantity :6, NEMA 5-20P, C19 STRAIGHT, 125 V, 15 A, 2.5 meters, 8.21 feet, Store Part# :8120-6361

 HP 12500 AC Power Entry Module - Europe - English localization Power Cord: Quantity :6, NEMA 6-20P / L6-20P, C19 STRAIGHT, 250 V, 20 A, 2.5 meters, 8.21 feet, Store Part# :8120-6360 	JF426A#ABA
 HP 12500 AC Power Entry Module - Europe - English localization Power Cord: Quantity :6, CEE 7-VII, C19 STRAIGHT, 250 V, 10 A, 2.5 meters, 8.21 feet, Store Part# :8120-6352 	JF426A#ABB
 HP 12500 AC Power Entry Module - Australia - English localization Power Cord: Quantity :6, AS/NZS 3112, C19 STRAIGHT, 250 V, 15 A, 2.5 meters, 8.21 feet, Store Part# :8120-6351 	JF426A#ABG
 HP 12500 AC Power Entry Module - Brazil - Portuguese localization Power Cord: Quantity :6, NBR 14136 Fig13, C19 STRAIGHT, 250 V, 2.5 A, 2.5 meters, 8.21 feet, Store Part# :8121-1101 	JF426A#AC4
 HP 12500 AC Power Entry Module - Korea - English localization Power Cord: Quantity :6, CEE 7-VII, C19 STRAIGHT, 250 V, 10 A, 2.5 meters, 8.21 feet, Store Part# :8120-6352 	JF426A#AC6
 HP 12500 AC Power Entry Module - United Kingdom - English localization Power Cord: Quantity :6, BS 1363/A, C19 STRAIGHT, 250 V, 10 A, 2.5 meters, 8.21 feet, Store Part# :8120-6353 	JF426A#ACC
 HP 12500 AC Power Entry Module - Switzerland - English localization Power Cord: Quantity :6, IEC 309, C19 STRAIGHT, 250 V, 16 A, 2.5 meters, 8.21 feet, Store Part# :8121- 1287 	JF426A#ACD
 HP 12500 AC Power Entry Module - Denmark - English localization Power Cord: Quantity :6, IEC 309, C19 STRAIGHT, 250 V, 16 A, 2.5 meters, 8.21 feet, Store Part# :8121- 1287 	JF426A#ACE
 HP 12500 AC Power Entry Module - Japan - English localization Power Cord: Quantity :6, NEMA 5-20P, C19 STRAIGHT, 125 V, 15 A, 2.5 meters, 8.21 feet, Store Part# :8120-6361 	JF426A#ACF

Configuration			
 HP 12500 AC Power Entry Module - India - English localization Power Cord: Quantity :6, SABS 164, C19 STRAIGHT, 250 V, 10 A, 2.5 meters, 8.21 feet, Store Part# :8121-0915 	JF426A#ACJ		
 HP 12500 AC Power Entry Module - South Africa - English localization Power Cord: Quantity :6, SABS 164, C19 STRAIGHT, 250 V, 10 A, 2.5 meters, 8.21 feet, Store Part# :8121-0915 	JF426A#ACQ		
 HP 12500 AC Power Entry Module - Israel - English localization Power Cord: Quantity :6, SI 32 90-DEG, C19 STRAIGHT, 250 V, 10 A, 2.5 meters, 8.21 feet, Store Part# :8121-1010 	JF426A#AKJ		
 HP 12500 AC Power Entry Module - Thailand - English localization Power Cord: Quantity :6, NEMA 5-15P, C19 STRAIGHT, 250 V, 10 A, 2.5 meters, 8.21 feet, Store Part# :8121-0922 	JF426A#AKL		
 HP 12500 AC Power Entry Module - China - English localization Power Cord: Quantity :6, GB 1002, C19 STRAIGHT, 250 V, 16 A, 2.5 meters, 8.21 feet, Store Part# :8121-0924 	JF426A#AKM		
 HP 12500 AC Power Entry Module - Taiwan - English localization Power Cord: Quantity :6, CNS 690 Type 2(3), C19 STRAIGHT, 125 V, 15 A, 2.5 meters, 8.21 feet, Store Part# :8121-1286 	JF426A#ARB		
 HP 12500 AC Power Entry Module - Argentina - English localization Power Cord: Quantity :6, IRAM 2073, C19 STRAIGHT, 250 V, 16 A, 2.5 meters, 8.21 feet, Store Part# :8121-0925 	JF426A#ARM		
 HP 12500 AC Power Entry Module - L6-20 220V-NA Power Cord: Quantity :6, NEMA 6-20P / L6-20P, C19 STRAIGHT, 250 V, 20 A, 2.5 meters, 8.21 feet, Store Part# :8120-6360 	JF426A#B2E		
Part Store URL: http://h20141.www2.hp.com/Hpparts/CountryChoice.aspx?mscssid=&valid=False			
Configuration Rules:			
Note 1 Supported on Switches JC654A, JF431C and JF430C only.			
Note 2 Supported on Switches JC655A, JC652A and JC653A only.			

Remarks: 12504 and 12508 only - Default 6 power supplies and allow the user to change down to 3.



Configuration

12518 only - Default 12 power supplies and allow the user to change down to 6.

- The power module support load balancing and N+1/N+M redundancy. Deploying N+1 power redundancy
- The total number of power modules (JF431C, JF430C) = Ceiling (total power load of the chassis/2000) + 1 For example, if the total load of the chassis is 3000 W, the number of power modules must be 2 + 1 = 3.
- Deploying 1:1 power redundancy
- JF431C-Requires 6 power modules.

12504 and 12508 Only - System (std 0 // max 1) User Selection (min 1 // max 1)

 JF430C-Total number of power modules = [Ceiling (total power load of the chassis/2000)] x 2 For example, if the total power load of the chassis is 7000 W, the total number of power modules must be (4 + 1) x 2 = 10.

Power Electrical Module

12518 - System (std 0 // max 2) User Selection (min 2 // max 2)			
HP 12500 AC	Power Entry Module	JF426A See Configuration	
		Note:1, 2, 3,4	
	A/MEX/TW/JP PDU Jumper Cord (NA/MEX/TW/JP)	JF426A#B2B	
PDU Cable Ri • C19	OW to C20 Jumper Cord	JF426A #B2C	
 High Volt Power Entry Module to Wall Power Cord NEMA L6-20P Cord (NA/MEX/JP/TW) 		JF426A #B2E	
Configuration Rules:			
Note 1	Supported on Switch JC654x, JF431x and JF430x only.		
Note 2	Localization required on orders without #B2B, #B2C or #B2E options.		
Note 3	When Switches/Routers are Factory Racked, Then #B2B, or #B2C should be the Defaulted Power Cable option on the Power Electrical Module. (See Drop down remark in the "Internal Power Supplies" section.)		
Note 4	#B2E is Offered only in NA, Mexico, Taiwan and Japan.		
Remarks:	Drop down under power supply should offer the following options and results: Power Electrical Module to PDU Power Cord - #B2B in North America, Mexico, Taiwan, and Japan or #B2C ROW. (Watson Default B2B or B2C for Rack Level CTO) Power Electrical Module to Wall Power Cord - Localized Option (Watson Default for BTO and Box Level CTO) High Volt Power Electrical Module to Wall Power Cord - #B2E Option. (Offered only in North America, Mexico, Taiwan,		



Configuration

and Japan)

Enter the following menu selections as integrated to the CTO Model X above if order is factory built.

Modules

Fabric Modules

12504 - System (std 0 // max 4) User Selection (min 4 // max 4) per Switch

12508 and 12518 System (std 0 // max 9) User Selection (min 8 // max 9) per Switch

HP 12508 F	abric Module	JC067B See Configuration Note:1, 4	
HP 12518 F	abric Module	JC066A See Configuration Note:2, 4	
HP 1250x G	2 Fabric Module	JC658A See Configuration Note:1, 3, 4	
HP 12518 G	2 Fabric Module	JC657A See Configuration Note:2, 4	
HP FF 1250	BE Fabric Mod	JG798A See Configuration Note:4, 6	
HP FF 1251	BE Fabric Mod	JG800A See Configuration Note:4, 7	
Configuration Rules:			
Note 1	Supported on Switch JF431C and JC652A Switch Chassis only.		
Note 2	Supported on Switch JF430C and JC653A Switch Chassis only.		
Note 3	Supported on Switch JC654A and JC655A Switch Chassis only.		
Note 4	Fabric Modules cannot be mixed, They must all be the same SKU.		
Note 6	Supported on Switch JG782A and JG783A Switch Chassis only.		
Note 7	Supported on Switch JG784A and JG785A Switch Chassis only.		



Configuration

Remarks: 12504 Only - Default 4 of the JC658A Fabric Modules.

12508 and 12518 Only - Default 9 of the JC658A or JC657A Fabric Modules and allow the user to change to 8 if desired.

12508E and 12518E Only - Default 9 of the JG798A or JG800A Fabric Modules and allow the user to change to 8 if desired.

Management Modules

System (std 0 // max 2) User Selection (min 1 // max 2) per Switch

HP 12500 Main Processing Unit No supported Transceivers 	JC072B See Configuration Note:1, 3
HP 12500 TAA Main Processing Unit No supported Transceivers 	JC808A See Configuration Note:1, 2, 3
 HP 12500 Type A MPU w/Comware v7 OS No supported Transceivers 	JG497A See Configuration Note:1, 3, 4
HP FF 12500E MPU No supported Transceivers 	JG802A See Configuration Note:1, 3, 4

Configuration Rules:

- Note 1 Management Modules cannot be mixed, They must all be the same SKU.
- Note 2 TAA Modules are available in the US, India, South Korea, Vietnam and Taiwan only.
- Note 3 Supported on JF431C, JC652A, JF430C, JC653A, JC654A and JC655A Switch Chassis only.
- Note 4 Supported on JG782A, JG783A, JG784A and JG785A Switch Chassis only.
- Remarks: Default 2 of the JG497A's for JF431C, JC652A, JF430C, JC653A, JC654A and JC655A, but allow to go down 1. Default 2 of the JG802A's for JG782A, JG783A, JG784A and JG785A, but allow to go down 1.

I/O Modules

- 12504 System (std 0 // max 4) User Selection (min 0 // max 4)
- 12508 System (std 0 // max 8) User Selection (min 0 // max 8)
- 12518 System (std 0 // max 18) User Selection (min 0 // max 18)

HP 12500 48-port GbE SFP LEB Module

JC075B



Configuration

Min 0 // Max 48 SFP Transceivers

HP 12500 48-port GbE SFP LEC Module

Min 0 // Max 48 SFP Transceivers

HP 12500 8-port 10GbE XFP LEB Module

• Min 0 // Max 8 XFP Transceivers

HP 12500 32-port 10GbE SFP+ REB Module

Min 0 // Max 32 SFP+ Transceivers

HP 12500 8-port 10GbE XFP LEC Module

• Min 0 // Max 8 XFP Transceivers

HP 12500 32-port 10GbE SFP+ REC Module

• Min 0 // Max 32 SFP+ Transceivers

HP 12500 48-port Gig-T LEB Module

• No supported Transceivers

HP 12500 48-port Gig-T LEC Module

No supported Transceivers

HP 12500 20Gbps VPN Firewall Module

min=0 \ max=2 SFP Transceivers

HP 12500 VPN Firewall Module

min=0 \ max=2 SFP Transceivers

HP 12500 8-port 10GbE SFP+ LEF Module

• Min 0 // Max 8 SFP+ Transceivers

HP 12500 48-port GbE SFP LEF Module

Min 0 // Max 48 SFP Transceivers

HP 12500 8-port 10GbE SFP+ LEB Module



HP 12500 Switch Series

See Configuration Note:3, 10

JC069B See Configuration Note:3, 10

JC073B See Configuration Note:1, 5, 10

JC064B See Configuration

Note:1, 4, 10

JC068B See Configuration Note:1, 5, 10

JC476B See Configuration Note:1, 4, 10

JC074B See Configuration Note:10

JC065B See Configuration Note:10

JG371A

See Configuration Note:7,9,10

JC635A See Configuration Note:7, 10

JC659A

See Configuration Note:4, 10

JC660A

See Configuration Note:3, 10

JC780A

Configuration

Min 0 // Max 8 SFP+ Transceivers

HP 12500 8-port 10GbE SFP+ LEC Module

Min 0 // Max 8 SFP+ Transceivers

HP 12500 16-port 10GbE SFP+ LEB Module

Min 0 // Max 16 SFP+ Transceivers

HP 12500 16-port 10GbE SFP+ LEC Module

• Min 0 // Max 16 SFP+ Transceivers

HP 12500 48-port Gig-T LEC TAA Module

No supported Transceivers

HP 12500 8-port 10GbE XFP LEC TAA Mod

• Min 0 // Max 8 XFP Transceivers

HP 12500 48-port GbE SFP LEC TAA Module

Min 0 // Max 48 SFP Transceivers

HP 12500 32p 10GbE SFP+ REC TAA Module

• Min 0 // Max 32 SFP+ Transceivers

HP 12500 8-port 10GbE SFP+ LEC TAA Mod

• Min 0 // Max 8 SFP+ Transceivers

HP 12500 16p 10GbE SFP+ LEC TAA Module

Min 0 // Max 16 SFP+ Transceivers

HP 12500 8-port 10GbE SFP+ LEF TAA Mod

• Min 0 // Max 8 SFP+ Transceivers

HP 12500 48-port GbE SFP LEF TAA Module

• Min 0 // Max 48 SFP Transceivers

HP FF 12500 16p 40GbE QSFP+ FD Mod



See Configuration Note:4, 10

JC781A See Configuration Note:4, 10

JC782A See Configuration Note:4, 6, 10

JC783A See Configuration Note:4, 6, 10

JC809A See Configuration Note:8, 10

JC810A See Configuration Note:5, 8, 10

JC811A See Configuration Note:3, 8, 10

JC812A See Configuration Note:4, 8, 1

JC813A See Configuration Note:4, 8, 10

JC814A See Configuration Note:4, 6, 8, 10

JC817A See Configuration Note:4, 8, 10

JC818A See Configuration Note:3, 8, 10

JG790A



Configuration

• Mir	n 0 // Max 16 QSFP+ Transceivers	See Configuration Note:2, 6, 10, 11
	0 48p 1/10GbE SFP+ FD Mod n 0 // Max 48 SFP+ Transceivers	JG796A See Configuration Note:3, 4, 6, 10, 11
	0 40p 1/10GbE SFP+ FD Mod n 0 // Max 40 SFP+ Transceivers	JG792A See Configuration Note:3, 4, 6, 10, 11
	0 40p 1/10GbE SFP+ FG Mod n 0 // Max 40 SFP+ Transceivers	JG794A See Configuration Note:3, 4, 6, 10, 11
Configuratio	on Rules:	
Note 1	If this Modules is selected with the JF430C - HP A12518 Switch Chassis and ANY of the below Fabric Modules, Then its Max = 14:	
	HP 12518 Fabric Module	JC066A
	HP 12518 TAA-compliant Fabric Module	JC819A
Note 2	The following 40G Transceivers install into this Module:	
	HP X140 40G QSFP+ LC LR4 SM 10km 1310nm Transceiver	JG661A
	HP X140 40G QSFP+ MPO SR4 Transceiver	JG325B
	HP X140 40G QSFP+ MP0 MM 850nm CSR4 300m Transceiver	JG709A
Note 3	The following Transceivers install into this Module:	
	HP X170 1G SFP LC LH70 1550 Transceiver	JD109A
	HP X170 1G SFP LC LH70 1570 Transceiver	JD110A
	HP X170 1G SFP LC LH70 1590 Transceiver	JD111A
	HP X170 1G SFP LC LH70 1610 Transceiver	JD112A
	HP X170 1G SFP LC LH70 1470 Transceiver	JD113A
	HP X170 1G SFP LC LH70 1490 Transceiver	JD114A
	HP X170 1G SFP LC LH70 1510 Transceiver	JD115A
	HP X170 1G SFP LC LH70 1530 Transceiver	JD116A
	HP X120 1G SFP LC LH100 Transceiver	JD103A
	HP X125 1G SFP LC LH40 1310nm Transceiver	JD061A
	HP X120 1G SFP LC LH40 1550nm Transceiver	JD062A
	HP X120 1G SFP RJ45 T Transceiver	JD089B
	HP X120 1G SFP LC SX Transceiver	JD118B
	HP X120 1G SFP LC LX Transceiver	JD119B
	HP X125 1G SFP LC LH70 Transceiver	JD063A
	HP X120 1G SFP LC BX 10-U Transceiver	JD098B
	HP X120 1G SFP LC BX 10-D Transceiver	JD099B
	HP X114 100M SFP LC FX Transceiver	JF833A
	HP X120 100M/1G SFP LC LX Transceiver	JF832A



Configuration

Note 4	The following Transceivers install into this Module:	
NOLE 4	HP X130 10G SFP+ LC SR Transceiver	JD092A
	HP X130 10G SFP+ LC LRM Transceiver	JD092A JD093A
	HP X130 10G SFP+ LC LR Transceiver	JD093A JD094A
	HP X240 10G SFP+ to SFP+ 3m Direct Attach Copper Cable	JD094A JD097B
	HP X240 10G SFP+ to SFP+ 3m Direct Attach Copper Cable	JD097C
	HP X240 10G SFP+ to SFP+ 5m Direct Attach Copper Cable	JG081C
	HP X130 10G SFP+ LC ER 40km Transceiver	JG234A
	HP X130 10G SFP+ LC LH 80km XVCR	JG915A
	HP X240 10G SFP+ SFP+ 7m Direct Attach Copper Cable	JC784C
Note 5	The following Transceivers install into this Module:	
	HP X135 10G XFP LC ER Transceiver	JD121A
	HP X130 10G XFP LC LR Single Mode 10km 1310nm Transceiver	JD108B
	HP X130 10G XFP LC SR Transceiver	JD117B
	HP X130 10G XFP LC ZR Single Mode 80km 1550nm Transceiver	JD107A
	HP X180 10G XFP LC LH 80km 1538.98nm DWDM Transceiver	JG226A
	HP X180 10G XFP LC LH 80km 1539.77nm DWDM Transceiver	JG227A
	HP X180 10G XFP LC LH 80km 1540.56nm DWDM Transceiver	JG228A
	HP X180 10G XFP LC LH 80km 1542.14nm DWDM Transceiver	JG220A
	HP X180 10G XFP LC LH 80km 1542.94nm DWDM Transceiver	JG223A
	HP X180 10G XFP LC LH 80km 1558.98nm DWDM Transceiver	JG230A
	HP X180 10G XFP LC LH 80km 1559.79nm DWDM Transceiver	JG231A
	HP X180 10G XFP LC LH 80km 1560.61nm DWDM Transceiver	JG232A
		JUZSSA
Note 6	If this Module is selected then ONLY the following Fabric Modules must be selected as well:	
	HP 12518 G2 Fabric Module	JC657A
	HP 1250x G2 Fabric Module	JC658A
	HP 1250x TAA-compliant G2 Fabric Module	JC815A
	HP 12518 TAA-compliant G2 Fabric Module	JC816A
	HP FF 12508E Fabric Mod	JG798A
	HP FF 12518E Fabric Mod	JG800A
Note 7	The following Transceivers install into this Module: (Use #0D1 if switch is CTO) - if applicable	
	HP X125 1G SFP LC LH40 1310nm Transceiver	JD061A
	HP X120 1G SFP LC LH40 1550nm Transceiver	JD062A
	HP X125 1G SFP LC LH70 Transceiver	JD063B
	HP X120 1G SFP LC SX Transceiver	JD118B
	HP X120 1G SFP LC LX Transceiver	JD119B
Note 8	TAA Modules are available in the US, India, South Korea, Vietnam and Taiwan only.	
Notes		
Note 9	"These modules are Not Supported with Management Module JG497A - HP 12500 Type A MPU w/Comware v7 OS.	
	They are Only Supported with Management Modules JC072B - HP 12500 Main Processing Unit,	
	JC808A - HP 12500 TAA Main Processing Unit and JG802A HP FF 12500E MPU ."	
Note 10	Supported on JF431C, JC652A, JF430C, JC653A, JC654A, JC655A, JG782A, JG783A, JG784A and JG785A Switch Chassis only.	



Configuration

These modules require JG497A or JG802A MPU. Note 11

JC073B, JC064B, JC068B, and JC476B - Do not install the card in any of the following slots: slot Remarks 16, 17, 18, or 19 of the S12518.

Transceivers

SFP Transceivers

HP X170 1G SFP LC LH70 1550 Transceiver	JD109A
HP X170 1G SFP LC LH70 1570 Transceiver	JD110A
HP X170 1G SFP LC LH70 1590 Transceiver	JD111A
HP X170 1G SFP LC LH70 1610 Transceiver	JD112A
HP X170 1G SFP LC LH70 1470 Transceiver	JD113A
HP X170 1G SFP LC LH70 1490 Transceiver	JD114A
HP X170 1G SFP LC LH70 1510 Transceiver	JD115A
HP X170 1G SFP LC LH70 1530 Transceiver	JD116A
HP X120 1G SFP LC LH100 Transceiver	JD103A
HP X125 1G SFP LC LH40 1310nm XCVR	JD061A
HP X120 1G SFP LC LH40 1550nm XCVR	JD062A
HP X125 1G SFP LC LH70 Transceiver	JD063B
HP X120 1G SFP RJ45 T Transceiver	JD089B
HP X120 1G SFP LC SX Transceiver	JD118B
HP X120 1G SFP LC LX Transceiver	JD119B
HP X120 1G SFP LC BX 10-U Transceiver	JD098B
HP X120 1G SFP LC BX 10-D Transceiver	JD099B
HP X110 100M SFP LC FX Transceiver	JF833A
HP X120 100M/1G SFP LC LX Transceiver	JF832A
SFP+ Transceivers	
HP X130 10G SFP+ LC SR Transceiver	JD092B
HP X130 10G SFP+ LC LRM Transceiver	JD093B
HP X130 10G SFP+ LC LR Transceiver	JD094B
HP X130 10G SFP+ LC ER 40km Transceiver	JG234A
HP X130 10G SFP+ LC LH 80km XVCR	JG915A
HP X240 10G SFP+ SFP+ 3m DAC Cable	JD097C#B01
HP X240 10G SFP+ SFP+ 5m DAC Cable	JG081C#B01
HP X240 10G SFP+ 7m DAC Cable	JC784C#B01
QSFP+ Transceivers	
HP X140 40G QSFP+ LC LR4 SM XCVR	JG661A
HP X140 40G QSFP+ MPO SR4 XCVR	JG325B
	10

HP X140 40G QSFP+ CSR4 300m XCVR

XFP Transceivers



JG709A

Configuration

HP X135 10G XFP LC ER Transceiver	JD121A
HP X130 10G XFP LC ZR 1550nm Transceiver	JD107A
HP X130 10G XFP LC SR Transceiver	JD117B
HP X130 10G XFP LC LR 1310nm Transceiver	JD108B
HP X135 10G XFP LC ER Transceiver	JG226A
HP X130 10G XFP SC ZR Transceiver	JG227A
HP X130 10G XFP LC SR Transceiver	JG228A
HP X130 10G XFP SC LR Transceiver	JG229A
HP X135 10G XFP LC ER Transceiver	JG230A
HP X130 10G XFP SC ZR Transceiver	JG231A
HP X130 10G XFP LC SR Transceiver	JG232A
HP X130 10G XFP SC LR Transceiver	JG233A

Server Specific Options

HP Premier Flex LC/LC OM4 2f 1m Cbl	QK732A
HP Premier Flex LC/LC OM4 2f 2m Cbl	QK733A
HP Premier Flex LC/LC OM4 2f 5m Cbl	QK734A
HP Premier Flex LC/LC OM4 2f 15m Cbl	QK735A
HP Premier Flex LC/LC OM4 2f 30m Cbl	QK736A
HP Premier Flex LC/LC OM4 2f 50m Cbl	QK737A

Cable Guides

System (std 0 // max 1) User Selection (min 0 // max 1) Per Switch

HP 12500 Side Cable Management Guide	JC084A
HP 12508 Cable Guides for AC Pwr Switch	JC785A See Configuration Note:1
HP 12518 Cable Guides for AC Pwr Switch	JC786A See Configuration Note:2
HP 12508 Cable Guides for DC Pwr Switch	JC787A See Configuration Note:3
HP 12518 Cable Guides for DC Pwr Switch	JC788A See Configuration Note:4
HP 12508E Optional Cbl Guide for AC Swch	JG830A See Configuration Note:5
HP 12518E Optional Cbl Guide for AC Swch	JG831A See Configuration



Configuration

HP 12508E Optional Cbl Guide for DC Swch

HP 12518E Optional Cbl Guide for DC Swch

Configuration Rules:

Supported on Switch JF431x - HP 12508 AC Switch Chassis only. Note 1 Note 2 Supported on Switch JF430x - HP 12518 AC Switch Chassis only. Note 3 Supported on Switch JC652x -HP 12508 DC Switch Chassis only. Note 4 Supported on Switch JC653x - HP 12518 DC Switch Chassis only. Note 5 Supported on Switch JG782A - HP FF 12508E AC Switch Chassis only. Note 6 Supported on Switch JG784A - HP FF 12518E AC Switch Chassis only. Note 7 Supported on Switch JG783A - HP FF 12508E DC Switch Chassis only. Note 8 Supported on Switch JG785A - HP FF 12518E DC Switch Chassis only. Remarks: These items are optional .and used by customers for I/O cabling management. **Fan Assemblies** 12504 Only - System (std 0 // max 1) User Selection (min 1 // max 1) Per Switch 12508 and 12518 Only - System (std 0 // max 2) User Selection (min 2 // max 2) Per Switch HP 12504 Fan Assembly HP 12518 Fan Assembly HP 12508 Fan Assembly

HP FF 12500E Fan Tray Assembly

HP 12500 Switch Series

Note:6

JG832A See Configuration Note:7

JG833A See Configuration Note:8

JC664A See Configuration Note:3

JC080A See Configuration Note:2

JC081A See Configuration Note:1

JG805A See Configuration



Configuration

		Note:4
Configurati	on Rules:	
Note 1	Supported on Switch JF431C and JC652A Switch Chassis only.	
Note 2	Supported on Switch JF430C and JC653A Switch Chassis only.	
Note 3	Supported on Switch JC654A and JC655A Switch Chassis only.	
Note 4	Supported on JG782A, JG783A, JG784A and JG785A Switch Chassis only	
Air Filter A	ssemblies	
System (sto	d 0 // max 1) User Selection (min 0 // max 1)	
HP 12508 C	Optional Air Filter	JC082A See Configuration Note:1
HP 12518 C	Optional Air Filter	JC083A See Configuration Note:2
HP FF 1250	8E Optional Air Filter	JG808A See Configuration Note:3
HP FF 1251	8E Optional Air Filter	JG809A See Configuration Note:4
Configurati	on Rules:	
Note 1	Supported on Switch JF431C and JC652A Switch Chassis only.	
Note 2	Supported on Switch JF430C and JC653A Switch Chassis only.	
Note 3	Supported on Switch JF431C, JC652A, JG782A and JG783A Switch Chassis only.	
Note 4	Supported on Switch JF430C, JC653A, JG784A and JG785A Switch Chassis only.	
Power Mon	itor Module	
12508E and	12518E only-System (std 0 // max 1) User Selection (min 0 // max 1) Per Switch	
12504 and	12508 only-System (std 0 // max 1) User Selection (min 0 // max 1) Per Switch	
12518 only	-System (std 0 // max 2) User Selection (min 0 // max 2) Per Switch	



HP 12500 Switch Series

Configuration

HP 12500 Spare Power Monitor Module

JC502A See Configuration Note:1

JG804A See Configuration Note:2

HP FF 12500E Spare Pwr Monitor Mod

Configuration Rules:

- Note 1 This item is only used to replace the Power Monitor Module of an JF431C, JF430C, JC652A and JC653A. A host is delivered with the Power Monitor Module.
- Note 2 This item is only used to replace the Power Monitor Module of an JG782A, JG784A, JG783A and JG785A. A host is delivered with the Power Monitor Module.

Power Cables

12500 only-System (std 0 // max 6 or 12) User Selection (min 0 // max 6 or 12)

12500E only-System (std 0 // max 8 or 16) User Selection (min 0 // max 8 or 16)

HP X210 10m JG-to-bare 72v DC Pwr Cable

Configuration Rules:

Note 1 If the DC Power Supplies are selected, Then the number of DC power cables should match the number of DC power supplies.

Compact Flash cards

HP X600 1G Compact Flash Card

Parts List Only

HP FF 4GB Compact Flash Card

Configuration Rules:

Note 1 Supported on MPU Module JG802A only. (std 0 // max 1) User Selection (min 0 // max 1)

SDRAM

HP X610 1GB DDR2 SDRAM Memory

• Parts List Only

hp

JG280A See Configuration Note:1

JG806A See Configuration Note:1

JC684A

JC071A

Configuration

HP FF 4GB DDR3 SDRAM

JG807A See Configuration Note:1

JC665A

Configuration Rules:

Note 1 Supported on MPU Module JG802A only. (std 0 // max 1) User Selection (min 0 // max 1)

Mounting Kit

HP X421 Chassis Universal 4-post Rack Mounting Kit

Configuration Rules:

Remarks: This item is optional and used by customers to allow the chassis to slide in and out of the rack

Technical Specifications

HP 12504 AC Switch Chassis (JC654A)

I/O ports and slots	4 open module slots			
		92 Gigabit Ethernet ports or 0GbE ports, or a combination		
Additional ports and	2 MPU (for management m	odules) slots		
slots	4 switch fabric slots			
Physical characteristics	Dimensions	17.4(w) x 27.87(d) x 17.4(h) in (44.2 x 70.8 x 44.2 cm) (10U height)		
	Weight	132.28 lb (60 kg)		
	Full configuration weight	220.46 lb (100 kg)		
Memory and processor	Gigabit Module	PowerPC @ 667 MHz, 1 GB RAM; Packet buffer size: 512 MB (Ingress, shared by 24 1-GbE ports)		
	10G Module	PowerPC @ 667 MHz, 1 GB RAM; Packet buffer size: 512 MB (Ingress/shared by 2 10GbE ports)		
	Management Module	Quad Core CPU @ 1800 MHz, 512 MB flash, 4 GB compact flash, 8 GB RAM		
	Fabric	PowerPC @ 400 MHz, 128 MB RAM		
Mounting and enclosure	Mounts in an EIA-standard	19 in. Telco rack or equipment cabinet		
Performance	Throughput	1920 Мррз		
	Routing/Switching capacity	3240 Gb/s		
Environment	Operating temperature	32°F to 104°F (0°C to 40°C)		
	Operating relative humidity	5% to 95%, non-condensing		
	Nonoperating/Storage temperature	-40°F to 158°F (-40°C to 70°C)		
	Nonoperating/Storage relative humidity	5% to 95%, non-condensing		
Electrical characteristics	Frequency	50/60 Hz		
	Maximum heat dissipation	8123 BTU/hr (8569.77 kJ/hr)		
	Voltage	100 - 120 / 200 - 240 VAC, rated (depending on power supply chosen)		
	Maximum power rating	2380 W		
	Notes	Maximum power rating and maximum heat dissipation are the worst-case theoretical maximum numbers provided for planning the infrastructure with fully loaded PoE (if equipped), 100% traffic, all ports plugged in, and all modules populated.		
Safety	CE Labeled; cUL Certified; UL Listed; EN 60825-1 Safety of Laser Products-Part 1; EN 60825-2 Safety of Laser Products-Part 2; IEC 60825; IEC 60950-1:2001 (with CB Report); CAN/CSA-C22.2 No. 60950-1-03; Anatel; ULAR; GOST; EN 60950-1/A11; FDA 21 CFR Subchapter J; NOM; UL 60950-1:2003; EN 60950-1:2001; ROHS Compliance			
Emissions	VCCI Class A; EN 55022 Clas Directive 2004/108/EC; FC	ss A; VCCI V-3/2000.04; ICES-003 Class A; AS/NZS CISPR22 Class A; EMC C (CFR 47, Part 15) Class A		
Immunity	Generic	ETSI EN 300 386 V1.3.3		
	EN	EN 55024:1998+ A1:2001 + A2:2003		
	ESD	EN 61000-4-2; IEC61000-4-2		
	Radiated	EN 61000-4-3; IEC61000-4-3		
	EFT/Burst	EN 61000-4-4; IEC61000-4-4		



Technical Specifications

	Surge	EN 61000-4-5; IEC61000-4-5
	Conducted	EN 61000-4-6; IEC61000-4-6
	Power frequency magnetic field	IEC 61000-4-8; EN61000-4-8
	Voltage dips and interruptions	EN 61000-4-11; IEC61000-4-11
	Harmonics	EN 61000-3-2, IEC 61000-3-2
	Flicker	EN 61000-3-3, IEC 61000-3-3
Management		gement Center; command-line interface; out-of-band management (serial RS- ; Telnet; RMON1; FTP; in-line and out-of-band; terminal interface (serial RS- ce
Services		e at www.hp.com/networking/services for details on the service-level act numbers. For details about services and response times in your area, please sales office.

HP 12504 DC Switch Chassis (JC655A)

I/O ports and slots	4 open module slots Supports a maximum of 19 combination	2 Gigabit Ethernet ports or 192 1/10GbE ports or 64 40GbE ports, or a
Additional ports and slots	2 MPU (for management m 4 switch fabric slots	odules) slots
Physical characteristics	Dimensions	17.4(w) x 27.87(d) x 17.4(h) in (44.2 x 70.8 x 44.2 cm) (10U height)
	Weight	132.28 lb (60 kg)
	Full configuration weight	220.46 lb (100 kg)
Memory and processor	Gigabit Module	PowerPC @ 667 MHz, 1 GB RAM; Packet buffer size: 512 MB (Ingress, shared by 24 1-GbE ports)
	10G Module	PowerPC @ 667 MHz, 1 GB RAM; Packet buffer size: 512 MB (Ingress/shared by 2 10GbE ports)
	Management Module	Quad Core CPU @ 1800 MHz, 512 MB flash, 4 GB compact flash, 8 GB RAM
	Fabric	PowerPC @ 400 MHz, 128 MB RAM
Mounting and enclosure	Mounts in an EIA-standard	19 in. Telco rack or equipment cabinet
Performance	Throughput	1920 Мррз
	Routing/Switching capacity	3240 Gb/s
Environment	Operating temperature	32°F to 104°F (0°C to 40°C)
	Operating relative humidity	5% to 95%, non-condensing
	Nonoperating/Storage temperature	-40°F to 158°F (-40°C to 70°C)
	Nonoperating/Storage relative humidity	5% to 95%, non-condensing
Electrical characteristics	Maximum heat dissipation	8123 BTU/hr (8569.77 kJ/hr)
	Voltage	-48 to -60 VDC, rated (depending on power supply chosen)
	Maximum power rating	2380 W
	Notes	Maximum power rating and maximum heat dissipation are the worst-case theoretical maximum numbers provided for planning the infrastructure with fully loaded PoE (if equipped), 100% traffic, all ports plugged in, and



Technical Specifications

		all modules populated.	
Safety	CE Labeled; cUL Certified; UL Listed; EN 60825-1 Safety of Laser Products-Part 1; EN 60825-2 Safety of Laser Products-Part 2; IEC 60825; IEC 60950-1:2001 (with CB Report); CAN/CSA-C22.2 No. 60950-1- 03; Anatel; ULAR; GOST; EN 60950-1/A11; FDA 21 CFR Subchapter J; NOM; UL 60950-1:2003; EN 60950-1:2001; ROHS Compliance		
Emissions	VCCI Class A; EN 55022 Class A; VCCI V-3/2000.04; ICES-003 Class A; AS/NZS CISPR22 Class A; Directive 2004/108/EC; FCC (CFR 47, Part 15) Class A		
Immunity	Generic	ETSI EN 300 386 V1.3.3	
	EN	EN 55024:1998+ A1:2001 + A2:2003	
	ESD	EN 61000-4-2; IEC61000-4-2	
	Radiated	EN 61000-4-3; IEC61000-4-3	
	EFT/Burst	EN 61000-4-4; IEC61000-4-4	
	Surge	EN 61000-4-5; IEC61000-4-5	
	Conducted	EN 61000-4-6; IEC61000-4-6	
	Power frequency magnetic field	IEC 61000-4-8; EN61000-4-8	
	Voltage dips and interruptions	EN 61000-4-11; IEC61000-4-11	
	Harmonics	EN 61000-3-2, IEC 61000-3-2	
	Flicker	EN 61000-3-3, IEC 61000-3-3	
Management	IMC - Intelligent Management Center; command-line interface; out-of-band management (serial RS- 232C); SNMP Manager; Telnet; RMON1; FTP; in-line and out-of-band; terminal interface (serial RS- 232C); modem interface		
Services Refer to the HP website at www.hp.com/networking/services for details on the s descriptions and product numbers. For details about services and response time contact your local HP sales office.		uct numbers. For details about services and response times in your area, please	

HP 12508 AC Switch Chassis (JF431C)

I/O ports and slots	8 open module slots Supports a maximum of 384 Gigabit Ethernet ports or 384 1/10GbE ports or 128 40GbE ports, or a combination	
Additional ports and slots	2 MPU (for management m 9 switch fabric slots	odules) slots
Physical characteristics	Dimensions	17.4(d) x 29.13(w) x 38.39(h) in. (44.2 x 73.99 x 97.51 cm) (22U height)
	Weight	209.44 lb (95 kg)
	Full configuration weight	374.78 lb. (170 kg)
Memory and processor	Gigabit Module	PowerPC @ 667 MHz, 1 GB RAM; Packet buffer size: 512 MB (Ingress, shared by 24 1-GbE ports)
	10G Module	PowerPC @ 667 MHz, 1 GB RAM; Packet buffer size: 512 MB (Ingress/shared by 2 10GbE ports)
	Management Module	Quad Core CPU @ 1800 MHz, 512 MB flash, 4 GB compact flash, 8 GB RAM
	Fabric	PowerPC @ 400 MHz, 128 MB RAM
Mounting and enclosure	Mounts in an EIA-standard	19 in. Telco rack or equipment cabinet
Performance	Throughput	3840 Mpps
	Routing/Switching capacity	6120 Gb/s
Environment	Operating temperature	32°F to 104°F (0°C to 40°C)
	Operating relative	5% to 95%, non-condensing



Technical Specifications

	humidity	
	Nonoperating/Storage temperature	-40°F to 158°F (-40°C to 70°C)
	Nonoperating/Storage relative humidity	5% to 95%, non-condensing
Electrical characteristics	Frequency	50/60 Hz
	Achieved Miercom Certifie	d Green Award*
		es have achieved sufficient scores in each of the rated criteria to achieve the istinction Award. See the Specifications section of this series for more
	Description	10GbE modules consume half the power compared to competitive products; redundant, scalable, 90% efficient power supplies deliver high reliability in the data center; new ASIC technology has low power consumption when providing rich features.
	Maximum heat dissipation	14587 BTU/hr (15389.29 kJ/hr)
	Voltage	100 - 120 / 200 - 240 VAC, rated (depending on power supply chosen)
	Maximum power rating	4750 W
	Notes	Maximum power rating and maximum heat dissipation are the worst-case theoretical maximum numbers provided for planning the infrastructure with fully loaded PoE (if equipped), 100% traffic, all ports plugged in, and all modules populated.
Safety	CE Labeled; cUL Certified; UL Listed; EN 60825-1 Safety of Laser Products-Part 1; EN 60825-2 Safety of Laser Products-Part 2; IEC 60825; IEC 60950-1:2001 (with CB Report); CAN/CSA-C22.2 No. 60950-1-03; Anatel; ULAR; GOST; EN 60950-1/A11; FDA 21 CFR Subchapter J; NOM; UL 60950-1:2003; EN 60950-1:2001; ROHS Compliance	
Emissions		ass A; VCCI V-3/2000.04; ICES-003 Class A; AS/NZS CISPR22 Class A; EMC CC (CFR 47, Part 15) Class A
Immunity	Generic	ETSI EN 300 386 V1.3.3
	EN	EN 55024:1998+ A1:2001 + A2:2003
	ESD	EN 61000-4-2; IEC61000-4-2
	Radiated	EN 61000-4-3; IEC61000-4-3
	EFT/Burst	EN 61000-4-4; IEC61000-4-4
	Surge	EN 61000-4-5; IEC61000-4-5
	Conducted	EN 61000-4-6; IEC61000-4-6
	Power frequency magnetic field	IEC 61000-4-8; EN61000-4-8
	Voltage dips and interruptions	EN 61000-4-11; IEC61000-4-11
	Harmonics	EN 61000-3-2, IEC 61000-3-2
	Flicker	EN 61000-3-3, IEC 61000-3-3
Management	IMC - Intelligent Management Center; command-line interface; out-of-band management (serial RS- 232C); SNMP Manager; Telnet; RMON1; FTP; in-line and out-of-band; terminal interface (serial RS- 232C); modem interface	
Services		:: www.hp.com/networking/services for details on the service-level numbers. For details about services and response times in your area, please s office



Technical Specifications

HP 12508 DC Switch Chassis (JC652A)

I/O ports and slots	8 open module slots Supports a maximum of 384 Gigabit Ethernet ports or 384 1/10GbE ports or 128 40GbE ports, or a combination	
Additional ports and slots	2 MPU (for management modules) slots 9 switch fabric slots	
Physical characteristics	Dimensions	17.4(d) x 29.13(w) x 38.39(h) in. (44.2 x 73.99 x 97.51 cm) (22U height)
	Weight	209.44 lb (95 kg)
	Full configuration weight	374.78 lb. (170 kg)
Memory and processor	Gigabit Module	PowerPC @ 667 MHz, 1 GB RAM; Packet buffer size: 512 MB (Ingress, shared by 24 1-GbE ports)
	10G Module	PowerPC @ 667 MHz, 1 GB RAM; Packet buffer size: 512 MB (Ingress/shared by 2 10GbE ports)
	Management Module	Quad Core CPU @ 1800 MHz, 512 MB flash, 4 GB compact flash, 8 GB RAM
	Fabric	PowerPC @ 400 MHz, 128 MB RAM MB
Mounting	Mounts in an EIA-standard	19 in. telco rack or equipment cabinet
Performance	Throughput	3840 Mpps
	Routing/Switching capacity	6120 Gb/s
Environment	Operating temperature	32°F to 104°F (0°C to 40°C)
	Operating relative humidity	5% to 95%, non-condensing
	Nonoperating/Storage temperature	-40°F to 158°F (-40°C to 70°C)
	Nonoperating/Storage relative humidity	5% to 95%, non-condensing
Electrical characteristics	Maximum heat dissipation	14587 BTU/hr (15389.29 kJ/hr)
	Voltage	-48 to -60 VDC, rated (depending on power supply chosen)
	Maximum power rating	4750 W
	Notes	Maximum power rating and maximum heat dissipation are the worst-case theoretical maximum numbers provided for planning the infrastructure with fully loaded PoE (if equipped), 100% traffic, all ports plugged in, and all modules populated.
Safety	CE Labeled; cUL Certified; UL Listed; EN 60825-1 Safety of Laser Products-Part 1; EN 60825-2 Safety of Laser Products-Part 2; IEC 60825; IEC 60950-1:2001 (with CB Report); CAN/CSA-C22.2 No. 60950-1 03; Anatel; ULAR; GOST; EN 60950-1/A11; FDA 21 CFR Subchapter J; NOM; UL 60950-1:2003; EN 60950-1:2001; ROHS Compliance	
Emissions	VCCI Class A; EN 55022 Class A; VCCI V-3/2000.04; ICES-003 Class A; AS/NZS CISPR22 Class A; EMC Directive 2004/108/EC; FCC (CFR 47, Part 15) Class A	
Immunity	Generic	ETSI EN 300 386 V1.3.3
	EN	EN 55024:1998+ A1:2001 + A2:2003
	ESD	EN 61000-4-2; IEC61000-4-2
	Radiated	EN 61000-4-3; IEC61000-4-3
	EFT/Burst	EN 61000-4-4; IEC61000-4-4
	Surge	EN 61000-4-5; IEC61000-4-5
	Conducted	EN 61000-4-6; IEC61000-4-6



Technical Specifications

	Power frequency magnetic field	IEC 61000-4-8; EN61000-4-8
	Voltage dips and interruptions	EN 61000-4-11; IEC61000-4-11
	Harmonics	EN 61000-3-2, IEC 61000-3-2
	Flicker	EN 61000-3-3, IEC 61000-3-3
Management	IMC - Intelligent Management Center; command-line interface; out-of-band management (serial RS- 232C); SNMP Manager; Telnet; RMON1; FTP; in-line and out-of-band; terminal interface (serial RS- 232C); modem interface	
Services	Refer to the HP website at: www.hp.com/networking/services for details on the service-level descriptions and product numbers. For details about services and response times in your area, please contact your local HP sales office	

I/O ports and slots	18 open module slots Supports a maximum of 864 Gigabit Ethernet ports or 864 1/10GbE ports or 288 40GbE ports, or a combination	
Additional ports and slots	2 MPU (for management modules) slots 9 switch fabric slots	
Physical characteristics	Dimensions	17.4(d) x 29.13(w) x 66.38(h) in. (44.2 x 73.99 x 168.61 cm) (38U height)
	Weight	352.74 lb (160 kg)
	Full configuration weight	639.33 lb (290 kg)
Memory and processor	Gigabit Module	PowerPC @ 667 MHz, 1 GB RAM; Packet buffer size: 512 MB (Ingress, shared by 24 1-GbE ports)
	10G Module	PowerPC @ 667 MHz, 1 GB RAM; Packet buffer size: 512 MB (Ingress/shared by 2 10GbE ports)
	Management Module	Quad Core CPU @ 1800 MHz, 512 MB flash, 4 GB compact flash, 8 GB RAM
	Fabric	PowerPC @ 400 MHz, 128 MB RAM
Mounting and enclosure	Mounts in an EIA-standard	19 in. Telco rack or equipment cabinet
Performance	Throughput	8640 Mpps
	Routing/Switching capacity	13.3 Tb/s
Environment	Operating temperature	32°F to 104°F (0°C to 40°C)
	Operating relative humidity	5% to 95%, non-condensing
	Nonoperating/Storage temperature	-40°F to 158°F (-40°C to 70°C)
	Nonoperating/Storage relative humidity	5% to 95%, non-condensing
Electrical characteristics	Frequency	50/60 Hz
	Maximum heat dissipation	32859 BTU/hr (34666.24 kJ/hr)
	Voltage	100 - 120 / 200 - 240 VAC, rated
		(depending on power supply chosen)
	Maximum power rating	10700 W
	Notes	Maximum power rating and maximum heat dissipation are the worst-case theoretical maximum numbers provided for planning the infrastructure with fully loaded PoE (if equipped), 100% traffic, all ports plugged in, and all modules populated.



Safety	CE Labeled; cUL Certified; UL Listed; EN 60825-1 Safety of Laser Products-Part 1; EN 60825-2 Safety of Laser Products-Part 2; IEC 60825; IEC 60950-1:2001 (with CB Report); CAN/CSA-C22.2 No. 60950-1-03; Anatel; ULAR; GOST; EN 60950-1/A11; FDA 21 CFR Subchapter J; NOM; UL 60950-1:2003; EN 60950-1:2001; ROHS Compliance		
Emissions	VCCI Class A; EN 55022 Class A; VCCI V-3/2000.04; ICES-003 Class A; AS/NZS CISPR22 Class A; EMC Directive 2004/108/EC; FCC (CFR 47, Part 15) Class A		
Immunity	Generic	ETSI EN 300 386 V1.3.3	
	EN	EN 55024:1998+ A1:2001 + A2:2003	
	ESD	EN 61000-4-2; IEC61000-4-2	
	Radiated	EN 61000-4-3; IEC61000-4-3	
	EFT/Burst	EN 61000-4-4; IEC61000-4-4	
	Surge	EN 61000-4-5; IEC61000-4-5	
	Conducted	EN 61000-4-6; IEC61000-4-6	
	Power frequency magnetic field	IEC 61000-4-8; EN61000-4-8	
	Voltage dips and interruptions	EN 61000-4-11; IEC61000-4-11	
	Harmonics	EN 61000-3-2, IEC 61000-3-2	
	Flicker	EN 61000-3-3, IEC 61000-3-3	
Management		ent Center; command-line interface; out-of-band management (serial RS- net; RMON1; FTP; in-line and out-of-band; terminal interface (serial RS-	
Services		www.hp.com/networking/services for details on the service-level umbers. For details about services and response times in your area, please office	
HP 12518 DC Switch Chas	sis (JC653A)		
I/O ports and slots	18 open module slots Supports a maximum of 86 combination	64 Gigabit Ethernet ports or 864 1/10GbE ports or 288 40GbE ports, or a	
Additional ports and slots	2 MPU (for management m 9 switch fabric slots	odules) slots	
Physical characteristics	Dimensions	17.4(d) x 29.13(w) x 66.38(h) in. (44.2 x 73.99 x 168.61 cm) (38U height)	
	Weight	352.74 lb (160 kg)	
	Full configuration weight	639.33 lb (290 kg)	
Memory and processor	Gigabit Module	PowerPC @ 667 MHz, 1 GB RAM; Packet buffer size: 512 MB (Ingress, shared by 24 1-GbE ports)	
	10G Module	PowerPC @ 667 MHz, 1 GB RAM; Packet buffer size: 512 MB (Ingress/shared by 2 10GbE ports)	
	Management Module	Quad Core CPU @ 1800 MHz, 512 MB flash, 4 GB compact flash, 8 GB RAM	
	Fabric	PowerPC @ 400 MHz, 128 MB RAM	
Mounting and enclosure	Mounts in an EIA-standard	19 in. Telco rack or equipment cabinet	
Performance	Throughput	8640 Mpps	
	Routing/Switching capacity	13.3 Tb/s	
Environment	Operating temperature	32°F to 104°F (0°C to 40°C)	
	Operating relative humidity	5% to 95%, non-condensing	



	Nonoperating/Storage temperature	-40°F to 158°F (-40°C to 70°C)
	Nonoperating/Storage relative humidity	5% to 95%, non-condensing
Electrical characteristics	Maximum heat dissipation	32859 BTU/hr (34666.24 kJ/hr)
	Maximum power rating	10700 W
	Voltage	-48 to -60 VDC, rated
		(depending on power supply chosen)
	Notes	Maximum power rating and maximum heat dissipation are the worst-case theoretical maximum numbers provided for planning the infrastructure with fully loaded PoE (if equipped), 100% traffic, all ports plugged in, and all modules populated.
Safety	of Laser Products-Part 2; I	UL Listed; EN 60825-1 Safety of Laser Products-Part 1; EN 60825-2 Safety EC 60825; IEC 60950-1:2001 (with CB Report); CAN/CSA-C22.2 No. 60950-1- N 60950-1/A11; FDA 21 CFR Subchapter J; NOM; UL 60950-1:2003; EN pliance
Emissions		ss A; VCCI V-3/2000.04; ICES-003 Class A; AS/NZS CISPR22 Class A; EMC C (CFR 47, Part 15) Class A
Immunity	Generic	ETSI EN 300 386 V1.3.3
	EN	EN 55024:1998+ A1:2001 + A2:2003
	ESD	EN 61000-4-2; IEC61000-4-2
	Radiated	EN 61000-4-3; IEC61000-4-3
	EFT/Burst	EN 61000-4-4; IEC61000-4-4
	Surge	EN 61000-4-5; IEC61000-4-5
	Conducted	EN 61000-4-6; IEC61000-4-6
	Power frequency magnetic field	IEC 61000-4-8; EN61000-4-8
	Voltage dips and interruptions	EN 61000-4-11; IEC61000-4-11
	Harmonics	EN 61000-3-2, IEC 61000-3-2
	Flicker	EN 61000-3-3, IEC 61000-3-3
Management		ent Center; command-line interface; out-of-band management (serial RS- net; RMON1; FTP; in-line and out-of-band; terminal interface (serial RS-
Services		: www.hp.com/networking/services for details on the service-level numbers. For details about services and response times in your area, please s office
HP FlexFabric 12508E AC	Switch Chassis (JG782A)	
I/O ports and slots	8 open module slots Supports a maximum of 3	84 Gigabit Ethernet ports or 384 1/10GbE ports or 128 40GbE ports
Additional ports and slots	2 MPU (for management n 9 switch fabric slots	nodules) slots
Physical characteristics	Dimensions	17.4(w) x 29.13(d) x 38.39(h) in (44.2 x 74.0 x 97.51 cm) (22U height)
	Weight	242.51 lb (110 kg)
	Full configuration weight	: 374.78 lb (170 kg)
•••••••		De la DE O CET MULLA ED DAM, De Latte (fel al la E12 MD (han and





		shared by 24 1-GbE ports)
	10C Madula	
	10G Module	PowerPC @ 667 MHz, 1 GB RAM; Packet buffer size: 512 MB (Ingress/shared by 2 10GbE ports)
	Management Module	Quad Core CPU @ 1800 MHz, 512 MB flash, 4 GB compact flash, 8 GB RAM
	Fabric	PowerPC @ 400 MHz, 128 MB RAM
Mounting and enclosure		19 in. Telco rack or equipment cabinet
Performance	Throughput	4800 Mpps
renomance	Routing/Switching	4800 mpps 10.8 Tb/s
	capacity	10.0 10/5
Environment	Operating temperature	32°F to 104°F (0°C to 40°C)
	Operating relative	5% to 95%, non-condensing
	humidity	, <u> </u>
	Nonoperating/Storage temperature	-40°F to 158°F (-40°C to 70°C)
	Nonoperating/Storage relative humidity	5% to 95%, non-condensing
Electrical characteristics	•	50/60 Hz
		Achieved Miercom Certified Green Award
	Description	10GbE modules consume half the power compared to competitive
		products; redundant, scalable, 90% efficient power supplies deliver high
		reliability in the data center; new ASIC technology has low power consumption when providing rich features.
	Maximum heat	14587 BTU/hr (15389.29 kJ/hr)
	dissipation	
	Voltage	100 - 120 / 200 - 240 VAC, rated
	-	(depending on power supply chosen)
	Maximum power rating	4750 W
	Notes	Maximum power rating and maximum heat dissipation are the worst-case
		theoretical maximum numbers provided for planning the infrastructure
		with fully loaded PoE (if equipped), 100% traffic, all ports plugged in, and all modules populated.
Safety	CE Labeled: cUIL Certified: L	JL Listed; EN 60825-1 Safety of Laser Products-Part 1; EN 60825-2 Safety
		EC 60825; IEC 60950-1:2001 (with CB Report); CAN/CSA-C22.2 No. 60950-1-
		60950-1/A11; FDA 21 CFR Subchapter J; NOM; UL 60950-1:2003; EN
m	60950-1:2001; ROHS Com	
Emissions	VCCI Class A; EN 55022 Class A; VCCI V-3/2000.04; ICES-003 Class A; AS/NZS CISPR22 Class A; EMC Directive 2004/108/EC; FCC (CFR 47, Part 15) Class A	
Immunity	Generic	ETSI EN 300 386 V1.3.3
	EN	EN 55024:1998+ A1:2001 + A2:2003
	ESD	EN 61000-4-2; IEC61000-4-2
	Radiated	EN 61000-4-3; IEC61000-4-3
	EFT/Burst	EN 61000-4-4; IEC61000-4-4
	Surge	EN 61000-4-5; IEC61000-4-5
	Conducted	EN 61000-4-6; IEC61000-4-6
	Power frequency	IEC 61000-4-8; EN61000-4-8
	magnetic field	
	Voltage dips and interruptions	EN 61000-4-11; IEC61000-4-11
	menuptions	



	Harmaniaa	
	Harmonics	EN 61000-3-2, IEC 61000-3-2
	Flicker	EN 61000-3-3, IEC 61000-3-3
-	IMC - Intelligent Management Center; command-line interface; out-of-band management (serial RS- 232C); SNMP Manager; Telnet; RMON1; FTP; in-line and out-of-band; terminal interface (serial RS- 232C); modem interface	
		www.hp.com/networking/services for details on the service-level umbers. For details about services and response times in your area, please office
HP FlexFabric 12508E DC S	witch Chassis (JG783A)	
	8 open module slots Supports a maximum of 38	34 Gigabit Ethernet ports or 384 1/10GbE ports or 128 40GbE ports
	2 MPU (for management m 9 switch fabric slots	odules) slots
Physical characteristics	Dimensions	17.4(w) x 29.13(d) x 38.39(h) in (44.2 x 73.99 x 97.51 cm) (22U height)
	Weight	209.44 lb (95 kg)
	Full configuration weight	374.78 lb (170 kg)
Memory and processor	Gigabit Module	PowerPC @ 667 MHz, 1 GB RAM; Packet buffer size: 512 MB (Ingress, shared by 24 1-GbE ports)
	10G Module	PowerPC @ 667 MHz, 1 GB RAM; Packet buffer size: 512 MB (Ingress/shared by 2 10GbE ports)
	Management Module	Quad Core CPU @ 1800 MHz, 512 MB flash, 4 GB compact flash, 8 GB RAM
	Fabric	PowerPC @ 400 MHz, 128 MB RAM
Iounting and enclosure	Mounts in an EIA-standard	19 in. Telco rack or equipment cabinet
Performance	Throughput	4800 Mpps
	Routing/Switching capacity	10.8 Tb/s
invironment	Operating temperature	32°F to 104°F (0°C to 40°C)
	Operating relative humidity	5% to 95%, non-condensing
	Nonoperating/Storage temperature	-40°F to 158°F (-40°C to 70°C)
	Nonoperating/Storage relative humidity	5% to 95%, non-condensing
electrical characteristics	Maximum heat dissipation	14587 BTU/hr (15389.29 kJ/hr)
	Maximum power rating	4750 W
	Voltage	-48 to -60 VDC, rated (depending on power supply chosen)
	Notes	Maximum power rating and maximum heat dissipation are the worst-case theoretical maximum numbers provided for planning the infrastructure with fully loaded PoE (if equipped), 100% traffic, all ports plugged in, and all modules populated.
-	of Laser Products-Part 2; II	JL Listed; EN 60825-1 Safety of Laser Products-Part 1; EN 60825-2 Safety EC 60825; IEC 60950-1:2001 (with CB Report); CAN/CSA-C22.2 No. 60950-1- I 60950-1/A11; FDA 21 CFR Subchapter J; NOM; UL 60950-1:2003; EN
	VCCI Class A; EN 55022 Cla Directive 2004/108/EC; FC	ss A; VCCI V-3/2000.04; ICES-003 Class A; AS/NZS CISPR22 Class A; EMC C (CFR 47, Part 15) Class A

Immunity	Generic	ETSI EN 300 386 V1.3.3
	EN	EN 55024:1998+ A1:2001 + A2:2003
	ESD	EN 61000-4-2; IEC61000-4-2
	Radiated	EN 61000-4-3; IEC61000-4-3
	EFT/Burst	EN 61000-4-4; IEC61000-4-4
	Surge	EN 61000-4-5; IEC61000-4-5
	Conducted	EN 61000-4-6; IEC61000-4-6
	Power frequency magnetic field	IEC 61000-4-8; EN61000-4-8
	Voltage dips and interruptions	EN 61000-4-11; IEC61000-4-11
	Harmonics	EN 61000-3-2, IEC 61000-3-2
	Flicker	EN 61000-3-3, IEC 61000-3-3
Management		ent Center; command-line interface; out-of-band management (serial RS- net; RMON1; FTP; in-line and out-of-band; terminal interface (serial RS-
Services		www.hp.com/networking/services for details on the service-level numbers. For details about services and response times in your area, please s office
HP FlexFabric 12518E AC	Switch Chassis (JG784A)	
I/O ports and slots	18 open module slots Supports a maximum of 8 combination	54 Gigabit Ethernet ports or 864 1/10GbE ports or 288 40GbE ports, or a
	Complitation	
Additional ports and slots	2 MPU (for management n 9 switch fabric slots	nodules) slots
-	2 MPU (for management n	nodules) slots 17.4(w) x 29.13(d) x 66.38(h) in (44.2 x 73.99 x 168.61 cm) (38U height)
slots	2 MPU (for management n 9 switch fabric slots	
slots	2 MPU (for management n 9 switch fabric slots Dimensions	17.4(w) x 29.13(d) x 66.38(h) in (44.2 x 73.99 x 168.61 cm) (38U height) 352.74 lb (160 kg)
slots	2 MPU (for management n 9 switch fabric slots Dimensions Weight	17.4(w) x 29.13(d) x 66.38(h) in (44.2 x 73.99 x 168.61 cm) (38U height) 352.74 lb (160 kg)
slots Physical characteristics	2 MPU (for management n 9 switch fabric slots Dimensions Weight Full configuration weight	17.4(w) x 29.13(d) x 66.38(h) in (44.2 x 73.99 x 168.61 cm) (38U height) 352.74 lb (160 kg) 639.33 lb (290 kg) PowerPC @ 667 MHz, 1 GB RAM; Packet buffer size: 512 MB (Ingress,
slots Physical characteristics	2 MPU (for management n 9 switch fabric slots Dimensions Weight Full configuration weight Gigabit Module	17.4(w) x 29.13(d) x 66.38(h) in (44.2 x 73.99 x 168.61 cm) (38U height) 352.74 lb (160 kg) 639.33 lb (290 kg) PowerPC @ 667 MHz, 1 GB RAM; Packet buffer size: 512 MB (Ingress, shared by 24 1-GbE ports) PowerPC @ 667 MHz, 1 GB RAM; Packet buffer size: 512 MB
slots Physical characteristics	2 MPU (for management n 9 switch fabric slots Dimensions Weight Full configuration weight Gigabit Module 10G Module	17.4(w) x 29.13(d) x 66.38(h) in (44.2 x 73.99 x 168.61 cm) (38U height) 352.74 lb (160 kg) 639.33 lb (290 kg) PowerPC @ 667 MHz, 1 GB RAM; Packet buffer size: 512 MB (Ingress, shared by 24 1-GbE ports) PowerPC @ 667 MHz, 1 GB RAM; Packet buffer size: 512 MB (Ingress/shared by 2 10GbE ports)
slots Physical characteristics	2 MPU (for management n 9 switch fabric slots Dimensions Weight Full configuration weight Gigabit Module 10G Module Management Module Fabric	17.4(w) x 29.13(d) x 66.38(h) in (44.2 x 73.99 x 168.61 cm) (38U height) 352.74 lb (160 kg) 639.33 lb (290 kg) PowerPC @ 667 MHz, 1 GB RAM; Packet buffer size: 512 MB (Ingress, shared by 24 1-GbE ports) PowerPC @ 667 MHz, 1 GB RAM; Packet buffer size: 512 MB (Ingress/shared by 2 10GbE ports) Quad Core CPU @ 1800 MHz, 512 MB flash, 4 GB compact flash, 8 GB RAM
slots Physical characteristics Memory and processor	2 MPU (for management n 9 switch fabric slots Dimensions Weight Full configuration weight Gigabit Module 10G Module Management Module Fabric	17.4(w) x 29.13(d) x 66.38(h) in (44.2 x 73.99 x 168.61 cm) (38U height) 352.74 lb (160 kg) 639.33 lb (290 kg) PowerPC @ 667 MHz, 1 GB RAM; Packet buffer size: 512 MB (Ingress, shared by 24 1-GbE ports) PowerPC @ 667 MHz, 1 GB RAM; Packet buffer size: 512 MB (Ingress/shared by 2 10GbE ports) Quad Core CPU @ 1800 MHz, 512 MB flash, 4 GB compact flash, 8 GB RAM PowerPC @ 400 MHz, 128 MB RAM
slots Physical characteristics Memory and processor Mounting and enclosure	2 MPU (for management n 9 switch fabric slots Dimensions Weight Full configuration weight Gigabit Module 10G Module Management Module Fabric Mounts in an EIA-standard	17.4(w) x 29.13(d) x 66.38(h) in (44.2 x 73.99 x 168.61 cm) (38U height) 352.74 lb (160 kg) 639.33 lb (290 kg) PowerPC @ 667 MHz, 1 GB RAM; Packet buffer size: 512 MB (Ingress, shared by 24 1-GbE ports) PowerPC @ 667 MHz, 1 GB RAM; Packet buffer size: 512 MB (Ingress/shared by 2 10GbE ports) Quad Core CPU @ 1800 MHz, 512 MB flash, 4 GB compact flash, 8 GB RAM PowerPC @ 400 MHz, 128 MB RAM 19 in. Telco rack or equipment cabinet
slots Physical characteristics Memory and processor Mounting and enclosure	2 MPU (for management n 9 switch fabric slots Dimensions Weight Full configuration weight Gigabit Module 10G Module Management Module Fabric Mounts in an EIA-standard Throughput Routing/Switching	17.4(w) x 29.13(d) x 66.38(h) in (44.2 x 73.99 x 168.61 cm) (38U height) 352.74 lb (160 kg) 639.33 lb (290 kg) PowerPC @ 667 MHz, 1 GB RAM; Packet buffer size: 512 MB (Ingress, shared by 24 1-GbE ports) PowerPC @ 667 MHz, 1 GB RAM; Packet buffer size: 512 MB (Ingress/shared by 2 10GbE ports) Quad Core CPU @ 1800 MHz, 512 MB flash, 4 GB compact flash, 8 GB RAM PowerPC @ 400 MHz, 128 MB RAM 19 in. Telco rack or equipment cabinet 10.8 Bpps
slots Physical characteristics Memory and processor Mounting and enclosure Performance	2 MPU (for management in 9 switch fabric slots Dimensions Weight Full configuration weight Gigabit Module 10G Module Management Module Fabric Mounts in an EIA-standard Throughput Routing/Switching capacity	17.4(w) x 29.13(d) x 66.38(h) in (44.2 x 73.99 x 168.61 cm) (38U height) 352.74 lb (160 kg) 639.33 lb (290 kg) PowerPC @ 667 MHz, 1 GB RAM; Packet buffer size: 512 MB (Ingress, shared by 24 1-GbE ports) PowerPC @ 667 MHz, 1 GB RAM; Packet buffer size: 512 MB (Ingress/shared by 2 10GbE ports) Quad Core CPU @ 1800 MHz, 512 MB flash, 4 GB compact flash, 8 GB RAM PowerPC @ 400 MHz, 128 MB RAM 19 in. Telco rack or equipment cabinet 10.8 Bpps 24.3 Tb/s
slots Physical characteristics Memory and processor Mounting and enclosure Performance	2 MPU (for management n 9 switch fabric slots Dimensions Weight Full configuration weight Gigabit Module 10G Module Management Module Fabric Mounts in an EIA-standard Throughput Routing/Switching capacity Operating temperature Operating relative	17.4(w) x 29.13(d) x 66.38(h) in (44.2 x 73.99 x 168.61 cm) (38U height) 352.74 lb (160 kg) 639.33 lb (290 kg) PowerPC @ 667 MHz, 1 GB RAM; Packet buffer size: 512 MB (Ingress, shared by 24 1-GbE ports) PowerPC @ 667 MHz, 1 GB RAM; Packet buffer size: 512 MB (Ingress/shared by 2 10GbE ports) Quad Core CPU @ 1800 MHz, 512 MB flash, 4 GB compact flash, 8 GB RAM PowerPC @ 400 MHz, 128 MB RAM 19 in. Telco rack or equipment cabinet 10.8 Bpps 24.3 Tb/s 32°F to 104°F (0°C to 40°C)
slots Physical characteristics Memory and processor Mounting and enclosure Performance	2 MPU (for management n 9 switch fabric slots Dimensions Weight Full configuration weight Gigabit Module 10G Module Management Module Fabric Mounts in an EIA-standard Throughput Routing/Switching capacity Operating temperature Operating relative humidity Nonoperating/Storage	17.4(w) x 29.13(d) x 66.38(h) in (44.2 x 73.99 x 168.61 cm) (38U height) 352.74 lb (160 kg) 639.33 lb (290 kg) PowerPC @ 667 MHz, 1 GB RAM; Packet buffer size: 512 MB (Ingress, shared by 24 1-GbE ports) PowerPC @ 667 MHz, 1 GB RAM; Packet buffer size: 512 MB (Ingress/shared by 2 10GbE ports) Quad Core CPU @ 1800 MHz, 512 MB flash, 4 GB compact flash, 8 GB RAM PowerPC @ 400 MHz, 128 MB RAM 19 in. Telco rack or equipment cabinet 10.8 Bpps 24.3 Tb/s 32°F to 104°F (0°C to 40°C) 5% to 95%, non-condensing



	Maximum heat dissipation	32859 BTU/hr (34666.24 kJ/hr)
	Voltage	100 - 120 / 200 - 240 VAC, rated
		(depending on power supply chosen)
	Maximum power rating	10700 W
	Notes	Maximum power rating and maximum heat dissipation are the worst-case theoretical maximum numbers provided for planning the infrastructure with fully loaded PoE (if equipped), 100% traffic, all ports plugged in, and all modules populated.
Safety	of Laser Products-Part 2; I	JL Listed; EN 60825-1 Safety of Laser Products-Part 1; EN 60825-2 Safety EC 60825; IEC 60950-1:2001 (with CB Report); CAN/CSA-C22.2 No. 60950-1- N 60950-1/A11; FDA 21 CFR Subchapter J; NOM; UL 60950-1:2003; EN pliance
Emissions	VCCI Class A; EN 55022 Cla Directive 2004/108/EC; FC	ss A; VCCI V-3/2000.04; ICES-003 Class A; AS/NZS CISPR22 Class A; EMC C (CFR 47, Part 15) Class A
Immunity	Generic	ETSI EN 300 386 V1.3.3
	EN	EN 55024:1998+ A1:2001 + A2:2003
	ESD	EN 61000-4-2; IEC61000-4-2
	Radiated	EN 61000-4-3; IEC61000-4-3
	EFT/Burst	EN 61000-4-4; IEC61000-4-4
	Surge	EN 61000-4-5; IEC61000-4-5
	Conducted	EN 61000-4-6; IEC61000-4-6
	Power frequency magnetic field	IEC 61000-4-8; EN61000-4-8
	Voltage dips and interruptions	EN 61000-4-11; IEC61000-4-11
	Harmonics	EN 61000-3-2, IEC 61000-3-2
	Flicker	EN 61000-3-3, IEC 61000-3-3
Management	3 3	ent Center; command-line interface; out-of-band management (serial RS- net; RMON1; FTP; in-line and out-of-band; terminal interface (serial RS-
Services		: www.hp.com/networking/services for details on the service-level numbers. For details about services and response times in your area, please s office
HP FlexFabric 12518E DC	Switch Chassis (JG785A)	
I/O ports and slots	18 open module slots Supports a maximum of 864 Gigabit Ethernet ports or 864 1/10GbE ports or 288 40GbE ports, or a combination	
Additional ports and slots	2 MPU (for management m 9 switch fabric slots	nodules) slots
Physical characteristics	Dimensions	17.4(w) x 29.13(d) x 66.38(h) in (44.2 x 73.99 x 168.61 cm) (38U height)
	Weight	352.74 lb (160 kg)
	Full configuration weight	639.33 lb (290 kg)
Memory and processor	Gigabit Module	PowerPC @ 667 MHz, 1 GB RAM; Packet buffer size: 512 MB (Ingress, shared by 24 1-GbE ports)
	10G Module	PowerPC @ 667 MHz, 1 GB RAM; Packet buffer size: 512 MB (Ingress/shared by 2 10GbE ports)



	Management Module	Quad Core CPU @ 1800 MHz, 512 MB flash, 4 GB compact flash, 8 GB RAM
	Fabric	PowerPC @ 400 MHz, 128 MB RAM
Mounting and enclosure	Mounts in an EIA-standard	19 in. Telco rack or equipment cabinet
Performance	Throughput	10.8 Bpps
	Routing/Switching capacity	24.3 Tb/s
Environment	Operating temperature	32°F to 104°F (0°C to 40°C)
	Operating relative humidity	5% to 95%, non-condensing
	Nonoperating/Storage temperature	-40°F to 158°F (-40°C to 70°C)
	Nonoperating/Storage relative humidity	5% to 95%, non-condensing
Electrical characteristics	Maximum heat dissipation	32859 BTU/hr (34666.24 kJ/hr)
	Maximum power rating	10700 W
	Voltage	-48 to -60 VDC, rated (depending on power supply chosen)
	Notes	Maximum power rating and maximum heat dissipation are the worst-case theoretical maximum numbers provided for planning the infrastructure with fully loaded PoE (if equipped), 100% traffic, all ports plugged in, and all modules populated.
Safety	of Laser Products-Part 2; I	JL Listed; EN 60825-1 Safety of Laser Products-Part 1; EN 60825-2 Safety EC 60825; IEC 60950-1:2001 (with CB Report); CAN/CSA-C22.2 No. 60950-1- I 60950-1/A11; FDA 21 CFR Subchapter J; NOM; UL 60950-1:2003; EN pliance
Emissions	VCCI Class A; EN 55022 Cla Directive 2004/108/EC; FC	ss A; VCCI V-3/2000.04; ICES-003 Class A; AS/NZS CISPR22 Class A; EMC C (CFR 47, Part 15) Class A
Immunity	Generic	ETSI EN 300 386 V1.3.3
	EN	EN 55024:1998+ A1:2001 + A2:2003
	ESD	EN 61000-4-2; IEC61000-4-2
	Radiated	EN 61000-4-3; IEC61000-4-3
	EFT/Burst	EN 61000-4-4; IEC61000-4-4
	Surge	EN 61000-4-5; IEC61000-4-5
	Conducted	EN 61000-4-6; IEC61000-4-6
	Power frequency magnetic field	IEC 61000-4-8; EN61000-4-8
	Voltage dips and interruptions	EN 61000-4-11; IEC61000-4-11
	Harmonics	EN 61000-3-2, IEC 61000-3-2
	Flicker	EN 61000-3-3, IEC 61000-3-3
Management		ent Center; command-line interface; out-of-band management (serial RS- net; RMON1; FTP; in-line and out-of-band; terminal interface (serial RS-
Services		www.hp.com/networking/services for details on the service-level umbers. For details about services and response times in your area, please office



Technical Specifications

Standards and protocols BGP

(applies to all products in series)

RFC 1657 Definitions of Managed Objects for BGPv4 RFC 1771 BGPv4 RFC 1772 Application of the BGP RFC 1773 Experience with the BGP-4 Protocol RFC 1774 BGP-4 Protocol Analysis RFC 1997 BGP Communities Attribute RFC 1998 PPP Gandalf FZA Compression Protocol **RFC 2385 BGP Session Protection via TCP MD5** RFC 2439 BGP Route Flap Damping **RFC 2796 BGP Route Reflection** RFC 2842 Capability Advertisement with BGP-4 RFC 2858 BGP-4 Multi-Protocol Extensions RFC 2918 Route Refresh Capability

Denial of service protection

RFC 2267 Network Ingress Filtering Automatic Filtering of well known Denial of Service RFC 3415 SNMP-View based-ACM MIB Packets **CPU DoS Protection** Rate Limiting by ACLs

Device management

RFC 1155 Structure and Mamt Information (SMIv1) RFC 3826 AES for SNMP's USM MIB RFC 1157 SNMPv1/v2c RFC 1305 NTPv3 RFC 1945 Hypertext Transfer Protocol -- HTTP/1.0 LLDP-EXT-DOT3-MIB RFC 2452 MIB for TCP6 RFC 2454 MIB for UDP6 RFC 2573 (SNMPv3 Applications) RFC 2578-2580 SMIv2 RFC 2579 (SMIv2 Text Conventions) RFC 2580 (SMIv2 Conformance) RFC 2819 (RMON groups Alarm, Event, History and RFC 2702 Requirements for Traffic Engineering Statistics only) **RFC 2819 RMON** RFC 3417 (SNMP Transport Mappings) SNMP v3 and RMON RFC support SSHv1/SSHv2 Secure Shell TACACS/TACACS+

General protocols

IEEE 802.1ad Q-in-Q IEEE 802.1ag Service Layer OAM IEEE 802.1ah Provider Backbone Bridges IEEE 802.1D MAC Bridges IEEE 802.1p Priority IEEE 802.1Q VLANs IEEE 802.1s Multiple Spanning Trees IEEE 802.1v VLAN classification by Protocol and Port IEEE 802.1w Rapid Reconfiguration of Spanning Tree **IEEE 802.1X PAE** IEEE 802.3ab 1000BASE-T

RFC 2466 ICMPv6 MIB RFC 2571 SNMP Framework MIB RFC 2572 SNMP-MPD MIB RFC 2573 SNMP-Target MIB RFC 2613 SMON MIB **RFC 2618 RADIUS Client MIB RFC 2620 RADIUS Accounting MIB** RFC 2665 Ethernet-Like-MIB RFC 2674 802.1p and IEEE 802.10 Bridge MIB RFC 2737 Entity MIB (Version 2) RFC 2787 VRRP MIB RFC 2819 RMON MIB **RFC 2863 The Interfaces Group MIB** RFC 2925 Ping MIB RFC 2932IP (Multicast Routing MIB) RFC 2933 IGMP MIB RFC 3273 HC-RMON MIB RFC 3414 SNMP-User based-SM MIB RFC 3418 MIB for SNMPv3 RFC 3621 Power Ethernet MIB RFC 3813 MPLS LSR MIB **RFC 3814 MPLS FTN MIB** RFC 3815 MPLS LDP MIB RFC 4133 Entity MIB (Version 3) LLDP-EXT-DOT1-MIB LLDP-MIB

MPLS

RFC 2205 Resource ReSerVation Protocol (RSVP) -Version 1 Functional Specification RFC 2209 Resource ReSerVation Protocol (RSVP) Over MPLS RFC 2858 Multiprotocol Extensions for BGP-4 **RFC 3031 Multiprotocol Label Switching** Architecture **RFC 3032 MPLS Label Stack Encoding RFC 3036 LDP Specification** RFC 3107 Carrying Label Information in BGP-4 RFC 3209 RSVP-TE: Extensions to RSVP for LSP Tunnels RFC 3479 Fault Tolerance for the Label **Distribution Protocol (LDP)** RFC 3487 Graceful Restart Mechanism for LDP RFC 4090 Fast Reroute Extensions to RSVP-TE for LSP Tunnels RFC 4364 BGP/MPLS IP Virtual Private Networks (VPNs) RFC 4379 Detecting Multi-Protocol Label Switched (MPLS) Data Plane Failures **RFC 4447 Pseudowire Setup and Maintenance** Using LDP RFC 4448 Encapsulation Methods for Transport of



Technical Specifications

IEEE 802.3ad Link Aggregation (LAG) IEEE 802.3ae 10-Gigabit Ethernet IEEE 802.3ah Ethernet in First Mile over Point to Point Fiber – EFMF IEEE 802.3ba 40 and 100 Gigabit Ethernet Architecture IEEE 802.3i 10BASE-T IEEE 802.3u 100BASE-X IEEE 802.3x Flow Control IEEE 802.3z 1000BASE-X **RFC 768 UDP** RFC 783 TFTP Protocol (revision 2) **RFC 791 IP** RFC 792 ICMP **RFC 793 TCP** RFC 826 ARP **RFC 854 TELNET** RFC 868 Time Protocol RFC 903 RARP **RFC 951 BOOTP** RFC 959 File Transfer Protocol (FTP) RFC 1027 Proxy ARP RFC 1042 IP Datagrams RFC 1350 TFTP Protocol (revision 2) RFC 1519 CIDR RFC 1542 BOOTP Extensions RFC 1812 IPv4 Routing RFC 2131 DHCP RFC 2338 VRRP RFC 2784 Generic Routing Encapsulation (GRE) **RFC 2865 Remote Authentication Dial In User** Service (RADIUS)

IP multicast

RFC 1112 IGMP RFC 2236 IGMPv2 RFC 2283 Multiprotocol Extensions for BGP-4 RFC 2362 PIM Sparse Mode RFC 2934 Protocol Independent Multicast MIB for IPv4 RFC 3376 IGMPv3 RFC 3618 Multicast Source Discovery Protocol (MSDP) RFC 4601 PIM Sparse Mode

IPv6

RFC 1350 TFTP RFC 1981 IPv6 Path MTU Discovery RFC 2080 RIPng for IPv6 RFC 2460 IPv6 Specification RFC 2461 IPv6 Neighbor Discovery RFC 2462 IPv6 Stateless Address Autoconfiguration RFC 2463 ICMPv6 RFC 2473 Generic Packet Tunneling in IPv6 Ethernet over MPLS Networks RFC 4664 Framework for Layer 2 Virtual Private Networks RFC 4665 Service Requirements for Layer 2 Provider Provisioned Virtual Private Networks RFC 4761 Virtual Private LAN Service (VPLS) Using BGP for Auto-Discovery and Signaling RFC 4762 Virtual Private LAN Service (VPLS) Using Label Distribution Protocol (LDP) Signaling

Network management

IEEE 802.1AB Link Layer Discovery Protocol (LLDP) **IEEE 802.1D (STP) RFC 1155 Structure of Management Information** RFC 1157 SNMPv1 RFC 1215 SNMP Generic traps RFC 1757 RMON 4 groups: Stats, History, Alarms and Events RFC 1905 SNMPv2 Protocol Operations RFC 2211 Controlled-Load Network RFC 2272 SNMPv3 Management Protocol RFC 2273 SNMPv3 Applications RFC 2274 USM for SNMPv3 **RFC 2571 SNMP Management Frameworks** RFC 2572 SNMPv3 Message Processing RFC 2573 SNMPv3 Applications **RFC 2576 Coexistence between SNMP versions RFC 2578 SMIv2** RFC 2819 Four groups of RMON: 1 (statistics), 2 (history), 3 (alarm) and 9 (events) RFC 3164 BSD syslog Protocol RFC 3415 SNMPv3 View-based Access Control Model VACM) ANSI/TIA-1057 LLDP Media Endpoint Discovery (LLDP-MED) SNMPv1/v2c/v3

OSPF

RFC 1245 OSPF protocol analysis RFC 1246 Experience with OSPF RFC 1587 OSPF NSSA RFC 1765 OSPF Database Overflow RFC 1850 OSPFv2 Management Information Base (MIB), traps RFC 2328 OSPFv2 RFC 2370 OSPF Opaque LSA Option RFC 3101 OSPF NSSA RFC 3623 Graceful OSPF Restart

QoS/CoS

IEEE 802.1p (CoS) RFC 2212 Guaranteed Quality of Service RFC 2474 DS Field in the IPv4 and IPv6 Headers RFC 2475 DiffServ Architecture RFC 2597 DiffServ Assured Forwarding (AF)



Technical Specifications

RFC 2475 IPv6 DiffServ Architecture

RFC 2529 Transmission of IPv6 Packets over IPv4 RFC 2710 Multicast Listener Discovery (MLD) for IPv6

RFC 2740 OSPFv3 for IPv6

RFC 2893 Transition Mechanisms for IPv6 Hosts and Routers

RFC 2925 Definitions of Managed Objects for Remote Ping, Traceroute, and Lookup Operations (Ping only) RFC 3315 DHCPv6 (client only) RFC 3484 Default Address Selection for IPv6 RFC 3513 IPv6 Addressing Architecture RFC 3587 IPv6 Global Unicast Address Format RFC 3810 Multicast Listener Discovery Version 2

(MLDv2) for IPv6 RFC 4251 SSHv6 Architecture RFC 4252 SSHv6 Authentication RFC 4253 SSHv6 Transport Layer RFC 4254 SSHv6 Connection RFC 4541 IGMP & MLD Snooping Switch RFC 4862 IPv6 Stateless Address Autoconfiguration

MIBS

IEEE8023-LAG-MIB RFC 1213 MIB II **RFC 1229 Interface MIB Extensions** RFC 1286 Bridge MIB RFC 1493 Bridge MIB RFC 1573 SNMP MIB II RFC 1643 Ethernet MIB RFC 1657 BGP-4 MIB RFC 1724 RIPv2 MIB **RFC 1757 Remote Network Monitoring MIB** RFC 1850 OSPFv2 MIB RFC 2011 SNMPv2 MIB for IP RFC 2012 SNMPv2 MIB for TCP RFC 2013 SNMPv2 MIB for UDP RFC 2021 RMONv2 MIB **RFC 2096 IP Forwarding Table MIB** RFC 2233 Interfaces MIB **RFC 2273 SNMP-NOTIFICATION-MIB** RFC 2452 IPV6-TCP-MIB RFC 2454 IPV6-UDP-MIB RFC 2465 IPv6 MIB

RFC 2598 DiffServ Expedited Forwarding (EF) RFC 2697 A Single Rate Three Color Marker RFC 2698 A Two Rate Three Color Marker Bi-directional Rate Shaping

Security

IEEE 802.1AE MAC Security Standard (MACSec) IEEE 802.1X Port Based Network Access Control RFC 1321 The MD5 Message-Digest Algorithm RFC 2082 RIP-2 MD5 Authentication RFC 2104 Keyed-Hashing for Message Authentication **RFC 2716 PPP EAP TLS Authentication Protocol RFC 2865 RADIUS Authentication RFC 2866 RADIUS Accounting RFC 2867 RADIUS Accounting Modifications for Tunnel Protocol Support RFC 2868 RADIUS Attributes for Tunnel Protocol** Support **RFC 2869 RADIUS Extensions** RFC 3567 Intermediate System (IS) to IS **Cryptographic Authentication** Access Control Lists (ACLs) Guest VLAN for 802.1X **MAC** Authentication SSHv2 Secure Shell Web Authentication

IKEv1

RFC 2865 - Remote Authentication Dial In User Service (RADIUS)

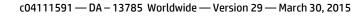


HP 125	00 Switch
Series	accessories

Modules	
HP FlexFabric 12500E Main Processing Unit	JG802A
HP 12500 Type A Main Processing Unit with Comware v7 Operating System	JG497A
HP 12500 Main Processing Unit	JC072B
HP FlexFabric 12500 4-port 100GbE CFP FD Module	JG786A
HP FlexFabric 12500 4-port 100GbE CFP FG Module	JG788A
HP FlexFabric 12500 16-port 40GbE QSFP+ FD Module	JG790A
HP FlexFabric 12500 48-port 1/10GbE SFP+ FD Module	JG796A
HP FlexFabric 12500 40-port 1/10GbE SFP+ FD Module	JG792A
HP FlexFabric 12500 40-port 1/10GbE SFP+ FG Module	JG794A
HP 12500 16-port 10GbE SFP+ LEB Module	JC782A
HP 12500 16-port 10GbE SFP+ LEC Module	JC783A
HP 12500 32-port 10GbE SFP+ REB Module	JC064B
HP 12500 32-port 10GbE SFP+ REC Module	JC476B
HP 12500 8-port 10GbE SFP+ LEB Module	JC780A
HP 12500 8-port 10GbE SFP+ LEC Module	JC781A
HP 12500 8-port 10GbE SFP+ LEF Module	JC659A
HP 12500 8-port 10GbE XFP LEB Module	JC073B
HP 12500 8-port 10GbE XFP LEC Module	JC068B
HP 12500 48-port Gig-T LEB Module	JC074B
HP 12500 48-port Gig-T LEC Module	JC065B
HP 12500 48-port GbE SFP LEB Module	JC075B
HP 12500 48-port GbE SFP LEC Module	JC069B
HP 12500 48-port GbE SFP LEF Module	JC660A
HP 12500 Spare Power Monitor Module	JC502A
Transceivers	
HP X120 100M/1G SFP LC LX Transceiver	JF832A
HP X114 100M SFP LC FX Transceiver	JF833A
HP X124 1G SFP LC LH40 1310nm Transceiver	JD061A
HP X120 1G SFP LC LH40 1550nm Transceiver	JD062A
HP X125 1G SFP LC LH70 Transceiver	JD063B
HP X125 1G SFP RJ45 T Transceiver	JD089B
HP X120 1G SFP LC BX 10-U Transceiver	JD098B
HP X120 1G SFP LC BX 10-D Transceiver	JD099B
HP X120 1G SFP LC LH100 Transceiver	JD103A
HP X170 1G SFP LC LH70 1550 Transceiver	JD109A
HP X170 1G SFP LC LH70 1570 Transceiver	JD110A
HP X170 1G SFP LC LH70 1590 Transceiver	JD111A
HP X170 1G SFP LC LH70 1610 Transceiver	JD112A
HP X170 1G SFP LC LH70 1470 Transceiver	JD113A
HP X170 1G SFP LC LH70 1490 Transceiver	JD114A
HP X170 1G SFP LC LH70 1510 Transceiver	JD115A
HP X170 1G SFP LC LH70 1530 Transceiver	JD116A
HP X120 1G SFP LC SX Transceiver	JD118B
HP X120 1G SFP LC LX Transceiver	JD119B
HP X130 10G XFP LC ZR Transceiver	JD107A
HP X130 10G XFP LC LR Transceiver	JD108B
HP X130 10G XFP LC SR Transceiver	JD117B



HP X135 10G XFP LC ER Transceiver	JD121A
HP X180 10G XFP LC LH 80km 1538.98nm DWDM Transceiver	JG226A
HP X180 10G XFP LC LH 80km 1539.77nm DWDM Transceiver	JG227A
HP X180 10G XFP LC LH 80km 1540.56nm DWDM Transceiver	JG228A
HP X180 10G XFP LC LH 80km 1542.14nm DWDM Transceiver	JG229A
HP X180 10G XFP LC LH 80km 1542.94nm DWDM Transceiver	JG230A
HP X180 10G XFP LC LH 80km 1558.98nm DWDM Transceiver	JG231A
HP X180 10G XFP LC LH 80km 1559.79nm DWDM Transceiver	JG232A
HP X180 10G XFP LC LH 80km 1560.61nm DWDM Transceiver	JG233A
HP X130 10G SFP+ LC SR Transceiver	JD092B
HP X130 10G SFP+ LC LRM Transceiver	JD093B
HP X130 10G SFP+ LC LR Transceiver	JD094B
HP X130 10G SFP+ LC ER 40km Transceiver	JG234A
HP X130 10G SFP+ LC LH 80km Transceiver	JG915A
HP X240 10G SFP+ to SFP+ 3m Direct Attach Copper Cable	JD097C
HP X240 10G SFP+ to SFP+ 5m Direct Attach Copper Cable	JG081C
HP X240 10G SFP+ SFP+ 7m Direct Attach Copper Cable	JC784C
HP X140 40G QSFP+ MPO SR4 Transceiver	JG325B
HP X140 40G QSFP+ MP0 MM 850nm CSR4 300m Transceiver	JG709A
HP X140 40G QSFP+ LC LR4 SM 10km 1310nm Transceiver	JG661A
Cables	
HP Premier Flex LC/LC Multi-mode OM4 2 fiber 1m Cable	QK732A
HP Premier Flex LC/LC Multi-mode OM4 2 fiber 2m Cable	QK733A
HP Premier Flex LC/LC Multi-mode OM4 2 fiber 5m Cable	QK734A
HP Premier Flex LC/LC Multi-mode OM4 2 fiber 15m Cable	QK735A
HP Premier Flex LC/LC Multi-mode OM4 2 fiber 30m Cable	QK736A
HP Premier Flex LC/LC Multi-mode OM4 2 fiber 50m Cable	QK737A
Mounting Kit	
HP X421 Chassis Universal 4-post Rack Mounting Kit	JC665A
Appliance	
HP 12500 20Gbps VPN Firewall Module	JG371A
Memory	
HP FlexFabric 4GB Compact Flash Card	JG806A
HP FlexFabric 4GB DDR3 SDRAM	JG807A
HP X600 1G Compact Flash Card	JC684A
HP 2GB Registered DDR2 SDRAM Memory	JC609A
HP X610 1GB DDR2 SDRAM Memory	JC071A
HP 12504 AC Switch Chassis (JC654A)	
HP 1250x G2 Fabric Module	JC658A
HP 12500 AC Power Entry Module	JF426A
HP 12500 2000W AC Power Supply	JF429A
HP 12504 Fan Assembly	JC664A
HP 12504 DC Switch Chassis (JC655A)	
HP 1250x G2 Fabric Module	JC658A
HP X210 10-meter JG Connector to Bare 6AWG 37800 Watt 72V DC Power Cable	JG280A
HP 12500 1800W DC Power Supply	JC651A
HP 12504 Fan Assembly	JC664A
HP 12508 AC Switch Chassis (JF431C)	
HP 12508 Fabric Module	JC067B





	166504
HP 1250x G2 Fabric Module	JC658A
HP 12508 Top and Bottom Cable Guides for AC Powered Switch	JC785A
HP 12500 Side Cable Management Guide	JC084A
HP 12500 2000W AC Power Supply	JF429A
HP 12500 AC Power Entry Module	JF426A
HP 12508 Fan Assembly	JC081A
HP 12508 Optional Air Filter	JC082A
HP 12508 DC Switch Chassis (JC652A)	
HP 12508 Fabric Module	JC067B
HP 1250x G2 Fabric Module	JC658A
HP 12508 Top and Bottom Cable Guides for DC Powered Switch	JC787A
HP 12500 Side Cable Management Guide	JC084A
HP X210 10-meter JG Connector to Bare 6AWG 37800 Watt 72V DC Power Cable	JG280A
HP 12500 1800W DC Power Supply	JC651A
HP 12508 Fan Assembly	JC081A
HP 12508 Optional Air Filter	JC082A
HP 12518 AC Switch Chassis (JF430C)	
HP 12518 G2 Fabric Module	JC657A
HP 12518 Fabric Module	JC066A
HP 12518 Top and Bottom Cable Guides for AC Powered Switch	JC786A
HP 12500 Side Cable Management Guide	JC084A
HP 12500 2000W AC Power Supply	JF429A
HP 12500 AC Power Entry Module	JF426A
HP 12518 Fan Assembly	JC080A
HP 12518 Optional Air Filter	JC083A
HP 12518 DC Switch Chassis (JC653A)	
HP 12518 G2 Fabric Module	JC657A
HP 12518 Fabric Module	JC066A
HP 12518 Top and Bottom Cable Guides for DC Powered Switch	JC788A
HP 12500 Side Cable Management Guide	JC084A
HP X210 10-meter JG Connector to Bare 6AWG 37800 Watt 72V DC Power Cable	JG280A
HP 12500 1800W DC Power Supply	JC651A
HP 12518 Fan Assembly	JC080A
HP 12518 Optional Air Filter	JC083A
HP FlexFabric 12508E AC Switch Chassis (JG782A)	
HP FlexFabric 12508E Fabric Module	JG798A
HP FlexFabric 12508E Optional Extended Cable Guide for AC Powered	JG830A
Switch	
HP FlexFabric 12508E Optional Extended Cable Guide for DC Powered	JG832A
Switch	
HP 12500 2000W AC Power Supply	JF429A
HP FlexFabric 12500E Spare Power Monitor Module	JG804A
HP FlexFabric 12500E Fan Tray Assembly	JG805A
HP FlexFabric 12508E Optional Air Filter	JG808A
HP FlexFabric 12508E DC Switch Chassis (JG783A)	
HP FlexFabric 12508E Fabric Module	JG798A
HP 12508 Top and Bottom Cable Guides for DC Powered Switch	JC787A
HP 12500 Side Cable Management Guide	JC084A
HP X210 10-meter JG Connector to Bare 6AWG 37800 Watt 72V DC Power Cable	JG280A
HP FlexFabric 12508E Optional Extended Cable Guide for DC Powered	JG832A



Switch	
HP 12500 1800W DC Power Supply	JC651A
HP FlexFabric 12500E Spare Power Monitor Module	JG804A
HP FlexFabric 12500E Fan Tray Assembly	JG805A
HP FlexFabric 12508E Optional Air Filter	JG808A
HP FlexFabric 12518E AC Switch Chassis (JG784A)	
HP FlexFabric 12518E Fabric Module	JG800A
HP 12518 Top and Bottom Cable Guides for AC Powered Switch	JC786A
HP 12500 Side Cable Management Guide	JC084A
HP FlexFabric 12518E Optional Extended Cable Guide for AC Powered	JG831A
Switch	15 (3 0)
HP 12500 2000W AC Power Supply	JF429A
HP 12500 AC Power Entry Module	JF426A
HP FlexFabric 12500E Spare Power Monitor Module	JG804A
HP FlexFabric 12500E Fan Tray Assembly	JG805A
HP FlexFabric 12518E Optional Air Filter	JG809A
HP FlexFabric 12518E DC Switch Chassis (JG785A)	
NEW HP FlexFabric 12518E Fabric Module	JG800A
HP 12518 Top and Bottom Cable Guides for DC Powered Switch	JC788A
HP 12500 Side Cable Management Guide	JC084A
HP X210 10-meter JG Connector to Bare 6AWG 37800 Watt 72V DC Power Cable	JG280A
HP FlexFabric 12518E Optional Extended Cable Guide for DC Powered	JG833A
Switch	
HP 12500 1800W DC Power Supply	JC651A
HP FlexFabric 12500E Spare Power Monitor Module	JG804A
HP FlexFabric 12500E Fan Tray Assembly	JG805A
HP FlexFabric 12518E Optional Air Filter	JG809A



Accessory Product Details

NOTE: Details are not available for all accessories. The following specifications were available at the time of publication.

HP FlexFabric 12500 4-	I/O ports and slots	4 CFP 100GbE ports		
port 100GbE CFP FG Module	Physical characteristics	Dimensions	15.75(w) x 18.39(d) x 1.57(h) in (40.0 x 46.7 x 4.0 cm)	
(JG788A)		Weight	13.12 lb (5.95 kg)	
	Services	Refer to the HP website at www.hp.com/networking/services for de on the service-level descriptions and product numbers. For details ab services and response times in your area, please contact your local HF sales office.		
HP FlexFabric 12500 4-	I/O ports and slots	4 CFP 100GbE ports		
port 100GbE CFP FD Module (JG786A)	Physical characteristics	Dimensions	15.75(w) x 18.39(d) x 1.57(h) in (40.0 x 46.7 x 4.0 cm)	
(JU/00A)		Weight	12.68 lb (5.75 kg)	
	Services	on the service-level	site at www.hp.com/networking/services for details descriptions and product numbers. For details about se times in your area, please contact your local HP	
HP 12500 48-port Gig-T LEB Module (JC074B)	Ports	48 RJ-45 autosensing 10/100/1000 ports (IEEE 802.3 Type 10BASE-T, IEE 802.3u Type 100BASE-TX, IEEE 802.3ab Type 1000BASE-T); Duplex: 10BASE-T/100BASE-TX: half or full; 1000BASE-T: full only		
	Physical characteristics	Dimensions	18.39(d) x 15.75(w) x 1.57(h) in. (46.7 x 40 x 4 cm)	
		Weight	9.37 lb. (4.25 kg)	
	Services	Refer to the HP website at www.hp.com/networking/services for details o the service-level descriptions and product numbers. For details about services and response times in your area, please contact your local HP sales office.		
HP 12500 48-port Gig-T LEC Module (JC065B)	Ports	48 RJ-45 autosensing 10/100/1000 ports (IEEE 802.3 Type 10BASE-T, I 802.3u Type 100BASE-TX, IEEE 802.3ab Type 1000BASE-T) Duplex: 10BASE-T/100BASE-TX: half or full; 1000BASE-T: full only		
	Physical characteristics	Dimensions	18.39(d) x 15.75(w) x 1.57(h) in. (46.7 x 40 x 4 cm)	
		Weight	9.79 lb. (4.44 kg)	
	Services	Refer to the HP website at www.hp.com/networking/services for details the service-level descriptions and product numbers. For details about services and response times in your area, please contact your local HP sales office.		
HP 12500 48-port GbE	Ports	48 SFP 100/1000 MI	bps ports	
SFP LEB Module (JC075B)	Physical characteristics	Dimensions	18.39(d) x 15.75(w) x 1.57(h) in. (46.7 x 40 x 4 cm)	
		Weight	9.96 lb. (4.52 kg)	
	Services	Refer to the HP website at www.hp.com/networking/services for details the service-level descriptions and product numbers. For details about		



Accessory Product Details

		services and response tir sales office.	nes in your area, please contact your local HP	
HP 12500 48-port GbE SFP LEC Module (JC069B)	Ports	48 SFP 100/1000 Mbps ports (IEEE 802.3 Type 10BASE-T, IEEE 802.3u Ty 100BASE-TX, IEEE 802.3ab Type 1000BASE-T) Duplex: 10BASE-T/100BASE-TX: half or full; 1000BASE-T: full only		
	Physical characteristics	Dimensions	18.39(d) x 15.75(w) x 1.57(h) in. (46.7 x 40 x 4 cm)	
		Weight	10.03 lb. (4.55 kg)	
	Services	the service-level descrip	at www.hp.com/networking/services for details on tions and product numbers. For details about nes in your area, please contact your local HP	
HP 12500 8-port 10GbE XFP LEB Module (JC073B)	Ports	8 XFP 10-GbE ports Duplex: full only		
	Physical characteristics	Dimensions	18.39(d) x 15.75(w) x 1.57(h) in. (46.7 x 40 x 4 cm)	
		Weight	10.87 lb. (4.93 kg)	
	Services	Refer to the HP website at www.hp.com/networking/services for details the service-level descriptions and product numbers. For details about services and response times in your area, please contact your local HP sales office.		
HP 12500 8-port 10GbE XFP LEC Module (JC068B)	Ports	8 XFP 10-GbE ports Duplex: full only		
	Physical characteristics	Dimensions	18.39(d) x 15.75(w) x 1.57(h) in. (46.7 x 40 x 4 cm)	
		Weight	11.33 lb. (5.14 kg)	
	Services	Refer to the HP website at www.hp.com/networking/services for details or the service-level descriptions and product numbers. For details about services and response times in your area, please contact your local HP sales office.		
HP 12500 32-port 10GbE SFP+ LEB Module	Ports	32 SFP+ 10-GbE ports Duplex: full only		
(JC064B)	Physical characteristics	Dimensions	18.39(d) x 15.75(w) x 1.57(h) in. (46.7 x 40 x 4 cm)	
		Weight	13.45 lb. (6.10 kg)	
	Services	Refer to the HP website at www.hp.com/networking/services for details the service-level descriptions and product numbers. For details about services and response times in your area, please contact your local HP sales office.		
HP 32-port 10GbE SFP+ LEC Module (JC476A)	Ports	32 SFP+ 10-GbE ports Duplex: full only		
	Physical characteristics	Dimensions	18.39(d) x 15.75(w) x 1.57(h) in. (46.7 x 40 x 4 cm)	
		Weight	13.89 lb. (6.30 kg)	
	Services	Refer to the HP website at www.hp.com/networking/services for details on the service-level descriptions and product numbers. For details about		



Accessory Product Details

services and response times in your area, please contact your local HP sales office.

Ports	1 LC 1000Base-LH port (no	o IEEE standard exists for 1550 nm optics)	
Connectivity	Connector type	LC	
	Wavelength	1310 nm	
Physical characteristics	Dimensions	2.17(d) x 0.6(w) x 0.46(h) in. (5.51 x 1.52 x 1.17 cm)	
	Full configuration weight	0.04 lb. (0.02 kg)	
Electrical characteristics	Power consumption typical	0.8 W	
	Power consumption maximum	1.0 W	
Cabling	Cable type:		
	Single-mode fiber optic, co	omplying with ITU-T G.652;	
	Maximum distance:		
	• 40km distance		
	Fiber type	Single Mode	
Services	Refer to the HP website at www.hp.com/networking/services for details		
	the service-level descriptions and product numbers. For details about services and response times in your area, please contact your local HP sales		
	office.		
Ports	1 LC 1000BASE-LH port (no IEEE standard exists for 1550 nm optics)		
Connectivity	••	LC	
	-	1550 nm	
Physical characteristics		2.17(d) x 0.6(w) x 0.46(h) in. (5.51 x 1.52 x 1.17 cm)	
		0.04 lb. (0.02 kg)	
Electrical characteristics	•	0.8 W	
	Power consumption	1.0 W	
Cabling			
-	Single-mode fiber optic, complying with ITU-T G.652;		
	Maximum distance:		
	• 40km distance		
	Fiber type	Single Mode	
Services		www.hp.com/networking/services for details on	
	the service-level descriptions and product numbers. For details about		
	services and response tim office.	es in your area, please contact your local HP sales	
	Connectivity Physical characteristics Electrical characteristics Cabling Services Ports Connectivity Physical characteristics Electrical characteristics Cabling	ConnectivityConnector type Wavelength DimensionsPhysical characteristicsFull configuration weight Power consumption typical Power consumption maximum CablingCablingFull configuration weight Power consumption maximum Cable type: Single-mode fiber optic, cServicesFiber type Refer to the HP website at 	



Accessory Product Details

Transceiver (JD0	63B)	Connectiv	itv	Connector type		LC
	•			Wavelength		1550 nm
A small form-factor pluggable (SFP) Gigabit		haracteristics	Dimensions		2.17(d) x 0.6(w) x 0.46(h) in. (5.51 x 1.52 x 1.17 cm)	
LH70 transceiver provides a full-du				Full configuration v	veight	: 0.04 lb. (0.02 kg)
Gigabit solution u 70km on a single	ip to	Electrical	characteristics	Power consumption typical	ı	0.8 W
fiber.				Power consumption maximum	ı	1.0 W
		Cabling		Cable type: Single-mode fiber o	ptic, co	omplying with ITU-T G.652;
				Maximum distance: • 70km		
				Fiber type		Single Mode
	Services		Refer to the HP web the service-level de	scripti	www.hp.com/networking/services for details on ons and product numbers. For details about es in your area, please contact your local HP	
HP X125 1G SFP	Ports		1 RJ-45 1000B	ASE-T port (IEEE 802.	3ab Ty	ype 1000BASE-T)
RJ45 T Transceiver	Connect	tivity	Connector typ	e	RJ-45	5
(JD089B)	Physica		Dimensions		2.71(d) x 0.54(w) x 0.55(h) in. (6.88 x 1.37 x 1.4 cm)
()20032)	charact	eristics	Full configura	tion weight	0.07	lb. (0.03 kg)
A small form	Electric		Power consum	ption typical	0.8 W	I
factor pluggable	charact	eristics	Power consum	ption maximum	1.0 W	I
(SFP) Gigabit 1000Base-T transceiver that provides a full duplex Gigabit	FP) Gigabit Cabling Cable type: 00Base-T 1000BASE-T: C ansceiver that twisted pair (U ovides a full 1000BASE-T:		1000BASE-T: C twisted pair (U			ommended), 100 Ù differential 4-pair unshielded (STP) balanced, complying with IEEE 802.3ab
solution up to 100m on a Cat- 5+ cable.			Maximum dista • 100m	ance:		
	Service	S	level descriptio		oers. Fo	etworking/services for details on the service- or details about services and response times in les office.
HP X120 1G SFP I U Transceiver (JI		Ports		1 LC 1000BASE-BX1 full only	0 port	(IEEE 802.3ah Type 1000BASE-BX10-U); Duplex:
		Connectiv	ity	Connector type		LC
A small form-fact pluggable (SFP) G LX-BX10-U trans	iigabit	Physical c	haracteristics	Dimensions		2.17(d) x 0.6(w) x 0.46(h) in. (5.51 x 1.52 x 1.17 cm)
that provides a fu				Full configuration v	veight	: 0.04 lb. (0.02 kg)
Gigabit solution u 10km on a single	ip to	Electrical	characteristics	Power consumption typical	ı	0.8 W
5				Power consumption maximum	ı	1.0 W



Accessorv	Product Details	
recessory		

cable.	Cabling	Maximum distance: • 10km		
		Fiber type	Single Mode	
	Notes	TX 1310nm RX 1490nm	Single Hode	
	Services	Refer to the HP website at: www.hp.com/networking/services for on the service-level descriptions and product numbers. For details services and response times in your area, please contact your local sales office.		
HP X120 1G SFP LC BX 10- D Transceiver (JD099B)	Ports	1 LC 1000BASE-BX10 po full only	rt (IEEE 802.3ah Type 1000BASE-BX10-D); Duplex:	
	Connectivity	Connector type	LC	
A small form-factor pluggable (SFP) Gigabit	Physical characteristics	Dimensions	2.17(d) x 0.6(w) x 0.46(h) in. (5.51 x 1.52 x 1.17 cm)	
LX-BX10-D transceiver that provides a full duplex		Full configuration weig	ht 0.04 lb. (0.02 kg)	
Gigabit solution up to 10km on a single mode	Electrical characteristics	Power consumption typical	0.8 W	
cable.		Power consumption maximum	1.0 W	
	Cabling	Maximum distance: • Up to 10km		
		Fiber type	Single Mode	
	Notes	TX 1490nm RX 1310nm		
	Services	Refer to the HP website at www.hp.com/networking/services for details o the service-level descriptions and product numbers. For details about services and response times in your area, please contact your local HP sales office.		
HP X120 1G SFP LC LH100	Ports	1 LC 1000BASE-LH port (no IEEE standard exists for 1550 nm optics)		
Transceiver (JD103A)	Connectivity	Connector type	LC	
		Wavelength	1550 nm	
A small form factor pluggable (SFP) Gigabit LH100 transceiver that	Electrical characteristics	Power consumption typical	0.8 W	
provides a full-duplex Gigabit solution up to		Power consumption maximum	1.0 W	
100km on a single mode fiber.	Cabling	Cable type: Single-mode fiber optic,	complying with ITU-T G.652;	
		Maximum distance: • Up to 100km		
		Fiber type	Single Mode	
	Services	Refer to the HP website at www.hp.com/networking/services for de the service-level descriptions and product numbers. For details abo services and response times in your area, please contact your local sales office.		
HP X120 1G SFP LC SX	Ports	1 LC 1000BASE-SX port		
Transceiver (JD118B)	Connectivity	Connector type	LC	



Accessory Product Details

A small form-factor pluggable (SFP) Gigabit SX	Physical characteristics	Dimensions	2.17(d) x 0.6(w) x 0.46(h) in. (5.51 x 1.52 x 1.17 cm)	
transceiver that provides		Full configuration weight	: 0.04 lb. (0.02 kg)	
a full-duplex Gigabit solution up to 550m on a	Electrical characteristics	Power consumption typical	0.8 W	
Multimode fiber.		Power consumption maximum	1.0 W	
	Cabling	Maximum distance: • FDDI Grade distance = 22 • OM1 = 275m • OM2 = 500m • OM3 = Not Specified by s	ance = 220m	
		Cable length	up to 550m	
		Fiber type	Multi Mode	
	Services	the service-level description	www.hp.com/networking/services for details on ons and product numbers. For details about es in your area, please contact your local HP	
HP X120 1G SFP LC LX	Ports	1 SFP 1000BASE-LX port (IEEE 802.3z Type 1000BASE-LX)	
Transceiver (JD119B)	Connectivity	Connector type	LC	
		Wavelength	1300 nm	
A small form-factor pluggable (SFP) Gigabig LX transceiver that	Physical characteristics	Dimensions	2.17(d) x 0.6(w) x 0.46(h) in. (5.51 x 1.52 x 1.17 cm)	
provides a full duplex		Full configuration weight	: 0.04 lb. (0.02 kg)	
Gigabit solution up to 550m on MMF or 10Km on	Electrical characteristics	Power consumption typical	0.8 W	
SMF		Power consumption maximum	1.0 W	
	Cabling	Cable type: Either single mode or multimode;		
		Maximum distance: • 550m for Multimode • 10km for Singlemode		
		Fiber type	Both	
	Services	Refer to the HP website at www.hp.com/networking/services for d the service-level descriptions and product numbers. For details ab services and response times in your area, please contact your local sales office.		
Cables				
HP Premier Flex LC/LC Multi-mode OM4 2 fiber 1m Cable (QK732A)	Notes	Cable Specs: Graded-index, "bendable" fiber optic multimode OM3+ 50/125um duplex cable and Ethernet assembly with LC duplex connecto on each end.		
		 Core Diameter: 50um ±30 diameter: 245 ± 10um Bandwidth: 3000 MHz-kr Jacket Color: Blue 	um, Cladding diameter: 125um ±2um; Coating n @ 850nm (Laser)	
	c04111591 — DA – 13	785 Worldwide — Version 29 —	March 30, 2015 Page 5	



Accessory Product D	Details	
		 Jacket Material: Riser Grade – Low Smoke Zero Halogen (LSZH) thermoplastic Boot Color: White Outer Jacket Print: HP PremierFlex OM3+ Fiber Optic Cable, 50/125um, Type OFNR (UL), LSZH, cUL, OFN FT4, ROHS. Cable also has a longitudinal white stripe that runs the entire length of the cable. Insertion Loss: Less than 0.5dB @ 850nm with LED source, 0.003dB/m added for lengths >30m Maximum Cable Attenuation: 3.0 dB/km @ 850nm, 1.0 dB/km @ 1310nm @ 23°C as tested in accordance with EIA 455-45
	Services	Refer to the HP website at www.hp.com/networking/services for details on the service-level descriptions and product numbers. For details about services and response times in your area, please contact your local HP sales office.
HP Premier Flex LC/LC Multi-mode OM4 2 fiber 2m Cable (QK733A)	Notes	Cable Specs: Graded-index, "bendable" fiber optic multimode OM3+ 50/125um duplex cable and Ethernet assembly with LC duplex connectors on each end.
	Services	 Core diameter: 50um ±3um, Cladding diameter: 125um ±2um; Coating diameter: 245 ± 10um Bandwidth: 3000 MHz-km @ 850nm (Laser) Jacket Color: Blue Jacket Material: Riser Grade – Low Smoke Zero Halogen (LSZH) thermoplastic Boot Color: White Outer Jacket Print: HP PremierFlex OM3+ Fiber Optic Cable, 50/125um, Type OFNR (UL), LSZH, cUL, OFN FT4, ROHS. Cable also has a longitudinal white stripe that runs the entire length of the cable. Insertion Loss: Less than 0.5dB @ 850nm with LED source, 0.003dB/m added for lengths >30m Maximum Cable Attenuation: 3.0 dB/km @ 850nm, 1.0 dB/km @ 1310nm @ 23°C as tested in accordance with EIA 455-45
	Services	the service-level descriptions and product numbers. For details about services and response times in your area, please contact your local HP sales office.
HP Premier Flex LC/LC Multi-mode OM4 2 fiber 5m Cable (QK734A)	Notes	Cable Specs: Graded-index, "bendable" fiber optic multimode OM3+ 50/125um duplex cable and Ethernet assembly with LC duplex connectors on each end.
		 Core diameter: 50um ±3um, Cladding diameter: 125um ±2um; Coating diameter: 245 ± 10um Bandwidth: 3000 MHz-km @ 850nm (Laser) Jacket Color: Blue Jacket Material: Riser Grade – Low Smoke Zero Halogen (LSZH) thermoplastic Boot Color: White Outer Jacket Print: HP PremierFlex OM3+ Fiber Optic Cable, 50/125um, Type OFNR (UL), LSZH, cUL, OFN FT4, ROHS. Cable also has a longitudinal white stripe that runs the entire length of the cable. Insertion Loss: Less than 0.5dB @ 850nm with LED source, 0.003dB/m added for lengths >30m



Accessory Product	Details	
		 Maximum Cable Attenuation: 3.0 dB/km @ 850nm, 1.0 dB/km @ 1310nm @ 23°C as tested in accordance with EIA 455-45
	Services	Refer to the HP website at www.hp.com/networking/services for details on the service-level descriptions and product numbers. For details about services and response times in your area, please contact your local HP sales office.
HP Premier Flex LC/LC Multi-mode OM4 2 fiber 15m Cable (QK735A)	Notes	Cable Specs: Graded-index, "bendable" fiber optic multimode OM3+ 50/125um duplex cable and Ethernet assembly with LC duplex connectors on each end.
		 Core diameter: 50um ±3um, Cladding diameter: 125um ±2um; Coating diameter: 245 ± 10um Bandwidth: 3000 MHz-km @ 850nm (Laser) Jacket Color: Blue Jacket Material: Riser Grade – Low Smoke Zero Halogen (LSZH) thermoplastic Boot Color: White Outer Jacket Print: HP PremierFlex OM3+ Fiber Optic Cable, 50/125um, Type OFNR (UL), LSZH, cUL, OFN FT4, ROHS. Cable also has a longitudinal white stripe that runs the entire length of the cable.
		 Insertion Loss: Less than 0.5dB @ 850nm with LED source, 0.003dB/m added for lengths >30m Maximum Cable Attenuation: 3.0 dB/km @ 850nm, 1.0 dB/km @ 1310nm @ 23°C as tested in accordance with EIA 455-45
	Services	Refer to the HP website at www.hp.com/networking/services for details on the service-level descriptions and product numbers. For details about services and response times in your area, please contact your local HP sales office.
HP Premier Flex LC/LC Multi-mode OM4 2 fiber 30m Cable (QK736A)	Notes	Cable Specs: Graded-index, "bendable" fiber optic multimode OM3+ 50/125um duplex cable and Ethernet assembly with LC duplex connectors on each end.
		• Core diameter: 50um ±3um, Cladding diameter: 125um ±2um; Coating diameter: 245 ± 10um • Bandwidth: 3000 MHz-km @ 850nm (Laser) • Jacket Color: Blue
		 Jacket Color. Blue Jacket Material: Riser Grade – Low Smoke Zero Halogen (LSZH) thermoplastic Boot Color: White Outer Jacket Print: HP PremierFlex OM3+ Fiber Optic Cable, 50/125um, Type OFNR (UL), LSZH, CUL, OFN FT4, ROHS. Cable also has a longitudinal white stripe that runs the entire length of the cable. Insertion Loss: Less than 0.5dB @ 850nm with LED source, 0.003dB/m added for lengths >30m Maximum Cable Attenuation: 3.0 dB/km @ 850nm, 1.0 dB/km @ 1310nm @ 23°C as tested in accordance with EIA 455-45
	Services	Refer to the HP website at www.hp.com/networking/services for details on the service-level descriptions and product numbers. For details about services and response times in your area, please contact your local HP sales office.
HP Premier Flex LC/LC	Notes	Cable Specs: Graded-index, "bendable" fiber optic multimode OM3+



Accessory Product D	etails			
Multi-mode OM4 2 fiber 50m Cable (QK737A)		50/125um duplex cable and Ethernet assembly with LC duplex connection on each end.		
		 Core diameter: 50um ±3 diameter: 245 ± 10um Bandwidth: 3000 MHz-k Jacket Color: Blue 	3um, Cladding diameter: 125um ±2um; Coating xm @ 850nm (Laser)	
		 Jacket Material: Riser Githermoplastic 	rade – Low Smoke Zero Halogen (LSZH)	
		 Boot Color: White Outer Jacket Print: HP PremierFlex OM3+ Fiber Optic Cable, 50/125um, Type OFNR (UL), LSZH, cUL, OFN FT4, ROHS. Cable also has a longitudinal white stripe that runs the entire length of the cable. Insertion Loss: Less than 0.5dB @ 850nm with LED source, 0.003dB/m added for lengths >30m Maximum Cable Attenuation: 3.0 dB/km @ 850nm, 1.0 dB/km @ 1310nm @ 23°C as tested in accordance with EIA 455-45 		
	Services	Refer to the HP website at www.hp.com/networking/services for details of the service-level descriptions and product numbers. For details about services and response times in your area, please contact your local HP sales office.		
Cables				
HP 12500 20Gbps VPN Firewall Module (JG371A)	Ports	2 RJ-45 auto-negotiating 10/100/1000 ports (IEEE 802.3 Type 10BASE-T, IEEE 802.3u Type 100BASE-TX, IEEE 802.3ab Type 1000BASE-T) 2 RJ-45 dual-personality ports; auto-sensing 10/100/1000BASE-T or SFP 1 RJ-45 serial console port 1 Compact Flash port		
	Physical characteristics	Dimensions	19.65(w) x 15.71(d) x 1.57(h) in (49.91 x 39.9 x 3.99 cm)	
		Weight	7.72 lb (3.5 kg)	
	Environment	Operating temperature	32°F to 113°F (0°C to 45°C)	
		Operating relative humidity	10% to 95%, noncondensing	
	Management	5 5	nent Center; command-line interface; Web Telnet; HTTPS; RMON1; FTP	
	Features	PerfoPerformance - 10 Gbps firewall through - 2 million concurrent con - 60,000 new connections - Maximum 20,480 securi - 2 Gbps 3DES/AES VPN th - 5,000 IPSec tunnels - 4,000 VLANs Firewall operation mode - Routing mode	nections s per second ty policies	

- Routing mode
- Transparent mode
- Hybrid mode
- AAA service
- Local authentication
- Standard RADIUS
- HWTACACS+



Accessory Product Details

- RADIUS domain authentication ASPF
- General TCP/UDP application
- FTP/SMTP/HTTP/RTSP/H323 Protocol State Detection
- SIP/MGCP/QQ/MSN Protocol State Detection
- Java/ActiveX blocking and detection
- Port mapping
- Support for the fragmented packets
- Virtualization
- 256 virtual firewalls
- 4 default security zones
- Maximum 256 security zones
- NAT
- NAPT
- PAT
- NAT server
- Port mapping
- Bidirectional NAT
- Static NAT
- Network security
- Add blacklist by hand or automatically
- IP+MAC binding
- ARP Reverse Query
- ARP Cheat Check
- Management ports closed by default
- DDOS
- DNS Query flood
- SYN flood
- Autostarts TCP Proxy when detects SYN flood
- ICMP flood
- UDP flood
- IP spoofing
- SQL injection filter
- L2TP VPN
- LNS, LAC
- L2TP Multi-instance
- GRE
- GRE tunneling protocol
- IPSec
- AH/ESP
- ESP
- Transport/tunnel
- NAT traversal
- Strategy template
- IKE
- DH
- Preshare key authentication method
- Support aggressive mode and main exchange mode
- IKE DPD, PKI/CA
- Network feature
- IEEE 802.1q VLAN
- 4,000 subinterfaces
- Static and dynamic ARP
- Multicast, PIM
- IGMPv1/v2/v3
- Routing



Accessory Product Details

- RIP
- OSPF
- BGP
- Static route
- Policy route
- High availability
- Active-active mode
- Active-passive mode
- Session synchronization for firewall
- System management
- Web management support for Internet Explorer/Firefox
- Command-line interface (Console/Telnet/SSH)
- Classification Manager
- Unified management through iMC
- SNMPv1/v2c/v3
- Administration
- Software upgrades
- Configuration backup and restore
- Logging/Monitoring
- Syslog
- Mini RMON
- NTP

- NAT/ASPF/firewall log stream (Binary log)

- IPv6 routing and multicast
- RIPng
- OSPFv3
- BGP4+
- Static route
- Policy route
- PIM-SM/DM
- IPv6 security
- NAT-PT
- Manual tunnel
- IPv6 over IPv4 GRE tunnel
- 6to4 tunnel (RFC 3056)
- ISATAP tunnel
- IPv6 packet filter
- RADIUS
- NAT64

Services

Refer to the HP website at: www.hp.com/networking/services for details on the service-level descriptions and product numbers. For details about services and response times in your area, please contact your local HP sales office.

Standards and protocols IPv6

RFC 1981 IPv6 Path MTU Discovery

RFC 2465 Management Information Base for IP Version

- 6: Textual Conventions and General Group(partially
- support, only "IPv6 Interface Statistics table")
- RFC 3587 IPv6 Global Unicast Address Format
- RFC 2460 IPv6 Specification
- RFC 3484 Default Address Selection for IPv6
- RFC 4007 IPv6 Scoped Address Architecture
- RFC 3513 IPv6 Addressing Architecture
- RFC 4862 IPv6 Stateless Address Auto-configuration

Accessory Product Details

Security

IEEE 802.1X:Port-Based Network Access Control (2001)

RFC 2104 Keyed-Hashing for Message Authentication

RFC 2866 RADIUS Accounting

RFC 1321 The MD5 Message-Digest Algorithm

RFC 2138 RADIUS Authentication

RFC 2867 RADIUS Accounting Modifications for Tunnel

RFC 1334 PPP Authentication Protocols (PAP)

RFC 2618 RADIUS Authentication Client MIB Protocol Support

RFC 1994 PPP Challenge Handshake Authentication

RFC 2868 RADIUS Attributes for Tunnel Protocol Support Protocol (CHAP)

RFC 2620 RADIUS Accounting Client MIB

RFC 2716 PPP EAP TLS Authentication Protocol

RFC 2869 RADIUS Extensions

RFC 2865 RADIUS Authentication draft-grant-tacacs-02 (TACACS)

VPN

RFC 1701 Generic Routing Encapsulation (GRE) **RFC 2402 IP Authentication Header** RFC 2473 Generic Packet Tunneling in IPv6 Specification RFC 1702 Generic Routing Encapsulation over IPv4 networks. RFC 2403 The Use of HMAC-MD5-96 within ESP and AH RFC 2529 Transmission of IPv6 over IPv4 Domains without Explicit Tunnels RFC 1828 IP Authentication using Keyed MD5 RFC 2404 The Use of HMAC-SHA-1-96 within ESP and AH RFC 2661 Layer Two Tunneling Protocol "L2TP" RFC 1829 The ESP DES-CBC Transform RFC 2405 The ESP DES-CBC Cipher Algorithm With Explicit IV RFC 2784 Generic Routing Encapsulation (GRE) RFC 1853 IP in IP Tunneling RFC 2406 IP Encapsulating Security Payload (ESP) RFC 2868 RADIUS Attributes for Tunnel Protocol Support RFC 2085 HMAC-MD5 IP Authentication with Replay Prevention RFC 2410 The NULL Encryption Algorithm and Its UseWith IPSec RFC 2893 Transition Mechanisms for IPv6 Hosts and Routers RFC 2401 Security Architecture for the Internet Protocol RFC 2411 IP Security Document Roadmap RFC 3602 The AES-CBC Cipher Algorithm and Its Use with RFC 2451 The ESP CBC-Mode Cipher Algorithms IPSec

IKEv1

RFC 2407 The Internet IP Security Domain of Interpretation for ISAKMP RFC 2408 Internet Security Association and Key Management Protocol (ISAKMP).

RFC 3526 More Modular Exponential (MODP)

Diffie-Hellman groups for Internet Key Exchange (IKE) RFC 2409 The Internet Key Exchange (IKE) RFC 3706 A Traffic-Based Method of Detecting Dead

RFC 2412 The OAKLEY Key Determination Protocol Internet Key Exchange (IKE) Peers

PKI

RFC 2510 Internet X.509 Public Key Infrastructure Certificate Management Protocols

RFC 3279 Algorithms and Identifiers for the Internet

X.509 Public Key Infrastructure Certificate and Certificate Revocation List



Accessory Product Details

		Format RFC 3280 Ir	K.509 Certificate Request Message nternet X.509 Public Key Infrastructure ificate Revocation List (CRL) Profile 06:
HP 12500 Type A Main Processing Unit with	Physical characteristics	Dimensions	23.2(w) x 30.7(d) x 11.2(h) in (58.93 x 77.98 x 28.45 cm)
Comware v7 Operating		Weight	22.16 lb (10.05 kg)
System (JG497A)	Services	Refer to the HP website at: www.hp.com/networking/services for on the service-level descriptions and product numbers. For deta services and response times in your area, please contact your lo sales office.	

Summary of Changes

Date	Version History	Action	Description of Change:
March 30, 2015	From Version 28 to	Added	Transceiver added:
	29		• JG915A
		Changed	Changes made on the entire QuickSpecs
January 20, 2015	From Version 27 to	Changed	Minor changes made on Technical Specifications
• ·	28	_	
January 15, 2015	From Version 26 to 27	Changed	Minor changes made on Technical Specifications
August, 13 2014	From Version 25 to 26	Changed	General protocols and Security updated on Technical Specifications
July 3, 2014	From Version 23 to 25	Changed	Configuration menu updated.
May 12, 2014	From Version 22 to 23	Added	Added two new modules to the Accessories section.
April 14, 2014	From Version 21 to 22	Changed	Configuration was revised.
March 31, 2014	From Version 20 to 21	Changed	Configuration was revised.
January 16, 2014	From Version 19 to 20	Changed	Corrected the descriptions of the images.
November 12, 2013	From Version 18 to 19	Changed	Notes were revised in Configuration.
October 18, 2013	From Version 17 to	Changed	Configuration was revised.
September 30, 2013	From Version 16 to 17	Added	HP 12504 DC Switch Chassis, HP 125008 DC Switch Chassis, HP 12518 AC Switch Chassis, HP 12500 8-port 10GbE XFP LEC Module, HP 12500 20Gbps VPN Fire Module were added to Configuration
July 15, 2013	From Version 14 to 16	Changed	Corrected the new Configuration section.
June 10, 2013	From Version 13 to 14	Added	OM4 cables were added, as well as mounting kit information in the Configuration section.
March 19, 2013	From Version 12 to 13	Changed	Corrected the new Configuration section.
March 1, 2013	From Version 11 to 12	Changed	Corrected the formatting in the new Configuration section.
February 19, 2013	From Version 10 to 11	Added	Added the Configuration section, as well as several images.
December 4, 2012	From Version 9 to 10	Changed	Significant changes were made to the first half of Features and Benefits. The model specifications had minor updates, as did the Accessories section.
November 2, 2012	From Version 8 to 9	Changed	Updated Jumbo frames in Features and Benefits.
September 24, 2012	From Version 7 to 8	Changed	Updated Features and Benefits, Introduction, the specifications, and Accessories.
March 26, 2012	From Version 6 to 7	Changed	The Accessories and specifications sections were updated.
February 13, 2012	From Version 5 to 6	Added	Some new modules were added.
		Changed	The model numbers were updated, as well as the part



Summary of Changes

			numbers for some of the modules.
November 14, 2011	From Version 4 to 5	Changed	Changes were made throughout, including changing the
			title.
September 7, 2011	From Version 3 to 4	Added	Jumps were added to the Accessory Product Details.
August 30, 2011	From Version 2 to 3	Added	Added the Accessories Product Details section.
March 15, 2011	From Version 1 to 2	Changed	Accessories was revised.

Summary of Changes

To learn more, visit: www.hp.com/networking

© Copyright 2015 Hewlett-Packard Development Company, L.P. The information contained herein is subject to change without notice. The only warranties for HP products and services are set forth in the express warranty statements accompanying such products and services. Nothing herein should be construed as constituting an additional warranty. HP shall not be liable for technical or editorial errors or omissions contained herein.

